Bulletin of Mathematical Biology manuscript No.

(will be inserted by the editor)

Travelling waves in hyperbolic chemotaxis equations

Chuan Xue¹, Hyung Ju Hwang², Kevin J Painter³, Radek Erban⁴

- Mathematical Biosciences Institute, Ohio State University, Jennings Hall 3rd Floor, 1735 Neil Ave., Columbus, OH 43210, USA; e-mail: cxue@mbi.osu.edu
- ² Department of Mathematics, Pohang University of Science and Technology, Pohang 790-784, Republic of Korea; e-mail: hjhwang@postech.ac.kr
- Department of Mathematics and Maxwell Institute for Mathematical Sciences, Heriot-Watt University, Edinburgh EH14 4AS, United Kingdom; e-mail: painter@ma.hw.ac.uk
- ⁴ Mathematical Institute, University of Oxford, 24-29 St Giles', Oxford, OX1 3LB, United Kingdom; e-mail: er-ban@maths.ox.ac.uk

Received: date / Revised version: date

Abstract Mathematical models of bacterial populations are often written as systems of partial differential equations for the densities of bacteria and concentrations of extracellular (signal) chemicals. This approach has been employed since the seminal work of Keller and Segel in the 1970s [Keller and Segel, J. Theor. Biol., 1971]. The system has been shown to permit travelling wave solutions which correspond to travelling band formation in bacterial colonies, yet only under specific criteria, such as a singularity in the chemotactic sensitivity function as the signal approaches zero. Such a singularity generates infinite macroscopic velocities which are biologically unrealistic. In this paper, we formulate a model that takes into consideration relevant details of the intracellular processes while avoiding the singularity in the chemotactic sensitivity. We prove the global existence of solutions and then show the existence of travelling wave solutions both numerically and analytically.

Key words travelling wave - velocity jump process - chemotaxis

1 Introduction

Travelling bands of motile bacteria have been observed for a number of decades, predominantly in two distinct experimental systems. In the 1960s, Adler [2–4] observed the formation of travelling bands of motile bacteria $Escherichia\ coli$ in a capillary tube. In these experiments, a population of bacteria is initially introduced into one end of a capillary tube containing an energy (nutrient) source such as galactose, glucose, aspartate, threonine or serine. The cell population locally consumes and depletes the nutrient, thereby creating a spatial gradient along the length of the tube. The chemotactic swimming of bacteria up this gradient generates a collective band that travels towards the other end of the tube. In the 1990s, Budrene and Berg [10,11] observed traveling swarm rings in $E.\ coli$ colonies in a Petri dish containing semi-solid agar under low nutrient conditions. Here, cells consume the nutrient (for example, succinate) initially introduced into the medium, while responding chemotactically to the attractant aspartate that is secreted by the cells as a result of metabolism. Depletion of the succinate leads to cell starvation which, in turn, induces a time-delayed switch to aspartate consumption [9].

A phenomenological theory for these travelling bands was initiated by Keller and Segel [24], based on the following system of partial differential equations (PDEs) that describes the bands observed by Adler:

$$\frac{\partial n}{\partial t} = D_n \frac{\partial^2 n}{\partial x^2} - \frac{\partial}{\partial x} \left[n \, \chi(S) \frac{\partial S}{\partial x} \right] \,, \tag{1}$$

$$\frac{\partial S}{\partial t} = D_S \frac{\partial^2 S}{\partial x^2} - q(S)n, \qquad (2)$$

where n(x,t) is the density of bacteria at time t and position $x \in \mathbb{R}$, S(x,t) is the concentration of the substrate (the chemical that acts as both nutrient and chemoattractant in the experiments of Adler), $\chi(S)$ is the so-called chemotactic sensitivity, q(S) is the rate of consumption of substrate per cell, D_n and D_S are the diffusion constants of bacteria and the substrate, respectively, and the equation (1) is called the Patlak-Keller-Segel chemotaxis equation. While this theoretical framework capably generates chemotactic bands of motile bacteria, to develop formal stationary travelling bands (constant speed and shape) it is necessary to postulate a singular chemotactic sensitivity $\chi(S)$ in the limit $S \to 0$. More specifically, by applying the travelling wave ansatz $n(x,t) = \mathcal{N}(x-ct)$, $S(x,t) = \mathcal{S}(x-ct)$ to (1) where $\mathcal{N}(\xi)$, $\mathcal{S}(\xi)$ are functions of a single variable ξ and c is the travelling speed of the wave, we obtain

$$-c\mathcal{N}' = D_n \mathcal{N}'' - (\mathcal{N} \chi (\mathcal{S}) \mathcal{S}')'$$

where primes denote the derivatives. Integrating once and applying the natural boundary conditions $\mathcal{N}'(\xi) \to 0$, $\mathcal{S}'(\xi) \to 0$, $\mathcal{N}(\xi) \to 0$ as $\xi \to \infty$, we obtain

$$-c\mathcal{N} = D_n \mathcal{N}' - \mathcal{N}\chi(\mathcal{S})\mathcal{S}'.$$

Solving for \mathcal{N} , we get

$$\mathcal{N}(\xi) = n_0 \exp \left[-\frac{c}{D_n} \xi + \frac{1}{D_n} \int_0^{\xi} \chi(\mathcal{S}(\eta)) \, \mathcal{S}'(\eta) \, \mathrm{d}\eta \right],$$

where n_0 is a positive constant. Given c > 0 and $S(\eta) \setminus 0$ as $\eta \to -\infty$, we require $\chi(S) \to \infty$ as $S \to 0$ for $\mathcal{N}(\xi)$ to be bounded at $\xi = -\infty$, that is, $\chi(S)$ must be singular as $S \to 0$. For example, Keller and Segel [24] used the form

$$\chi(S) = \frac{k}{S} \tag{3}$$

where k is a constant. From the above analysis, this singularity requirement is clearly intrinsic to the manner in which chemotaxis is modelled in the parabolic equation (1), and is independent of the substrate equation (2). Thus this requirement also applies to similar approaches when modelling the swarm rings of Budrene and Berg, despite the differences in the number and nature of the extracellular chemicals. A number of further studies into travelling bands and waves in chemotaxis equations have been made [19,20,27,28], yet a singularity of the form (3) is often necessary for the existence of travelling waves.

Singularities in the chemotactic sensitivity are problematic on multiple levels. Firstly, the macroscopic drift (velocity) should be no larger than the single cell speed under any circumstances. Considering a singularity of the form (3), the macroscopic drift is given by

$$\chi(S)\frac{\partial S}{\partial x} = k\frac{\partial}{\partial x}(\log(S)),$$

which can clearly exceed biological ranges for cell speed: for E. coli these are typically in the range $s_0 \sim 10-20~\mu\text{m/s}$. For example, if S is an exponential signal ramp, $S \sim \exp(\lambda x)$, then the macroscopic drift is $k\lambda$, which exceeds s_0 for $\lambda > s_0/k$. Exponential signals with different λ were previously used in experiments [12,34], but the undesirable behaviour of macroscopic drift (as $S \to 0$) is not limited to them and can be observed for other signal functions.

Secondly, the limit $S \to 0$ corresponds to systems with very few copies of signalling molecules. Embedded in the PDE formulation (1)–(2) is an implicit assumption that the signal gradient $\partial S/\partial x$ is perfectly estimated by the cells, with high weighting $\chi(S) = k/S$ in the limit $S \to 0$. PDE modelling, however, is inapplicable in this limit due to the high levels of noise. Individual-based stochastic models under assumption (3) fail to

generate travelling wave behaviour due to the intrinsic and external noise in the system preventing perfect sampling of the signal gradients. In this respect, the singularity (3) is not a robust mechanism for generating travelling bands in more detailed individual-based models.

One solution to the paradox of the singular chemotactic sensitivity lies in the argument that travelling waves and bands of motile bacteria observed in nature are not stationary but transient [9]. As such, a singularity in the chemotactic sensitivity may be unnecessary and, for example, a receptor binding based sensitivity [15,36] in (1)–(2), $\chi = a/(b+S)^2$ where a and b are constants, leads to decaying travelling bands that eventually die out. To generate travelling wave solutions in the strict mathematical sense, one can also introduce cell growth and death into the model. In [25], a logistic growth term is appended to equation (1), yet this approach will allow travelling wave solutions even in the absence of chemotaxis, as it is known, for example, for Fisher's equation $n_t = n_{xx} + n(1-n)$ [29], or Fisher's equation with non-local saturation [6]. Analytical and numerical evidence for traveling waves under multiple signal gradients in an alternative setup has also been given recently in [7].

In this paper we show that it is possible to obtain stationary travelling solutions without the unbounded velocity resulting from a singularity in the chemotactic sensitivity and without explicit growth terms or the introduction of additional attractant. In Section 2, we formulate a model for bacterial chemotaxis, consistent with the current biology, that employs transport equations for velocity-jump processes incorporating internal variables [15,16,36] to describe signal transduction and metabolism. The model is based on the experimental conditions in Budrene and Berg [10,11], includes the same signal transduction and cell movement components as the hybrid cell-based model in [13], and a new approach for modeling the cell metabolism by introducing metabolic internal variables. We also demonstrate that the model is well-posed by proving the global existence of solutions. In Section 3, we report the results of a numerical investigation, indicating that a simplified version of the model is capable of travelling wave solutions with slightly decaying magnitude for small time t for a nonlinear turning rate,

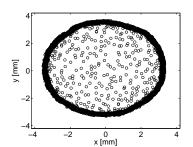
$$\lambda(\zeta) = \lambda_0 \left(1 + \frac{\zeta}{\kappa + |\zeta|} \right),$$

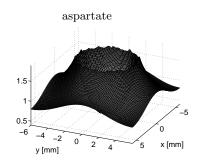
where λ_0 is a constant denoting the unbiased turning rate of cells, κ is a sensitivity coefficient, and ζ is gradient of the signal that the cells detect. However, it is not obvious to conclude from the simulation if the wave will stabilize or diminish as time goes to infinity. This question has been resolved in Section 4, where we show that a strictly-defined traveling wave solution is only permissible if λ is discontinuous at $\zeta = 0$ (see Lemma 1), thus indicating that for κ positive, the traveling waves we see in the numerical simulation will eventually die out. This necessary condition is derived purely from the hyperbolic equations for the cell density and independent to the equations for the extracellular chemicals. We then investigate the existence of stationary traveling wave solutions for λ in the limiting case $\kappa \to 0$, and give existence conditions and numerical methods to calculate the waves. Finally, we conclude this paper with a brief discussion in Section 5.

2 A velocity jump model for bacterial chemotaxis incorporating internal variables

The formulation of our model is based on the experimental situation reported in [10,11], in which bacteria cells swim freely in a low agar concentration, consume the nutrient succinate and secrete the attractant aspartate. Different spatial patterns form when a small population of *E. coli* are inoculated into a chemotactically inert environment and stressed by various conditions, such as introduction of components of the TCA cycle (e.g. malate, fumarate or succinate), antibiotics, and cold shock. Under succinate application, its internalization provides the precursors for certain steps in the TCA cycle eventually resulting in the production and secretion of aspartate [16].

Initially, significant growth and division is observed at the site of inoculation. Bacteria consume succinate and secrete aspartate. As the aspartate concentration increases, they respond chemotactically and the density of the aggregate increases. This leads to local succinate depletion and a drop in aspartate production. Those cells near the aggregate boundary continue to receive succinate diffusing inwards and, hence, maintain aspartate production [16]. This creates a ring of aspartate-producing cells that moves radially outwards. Under low succinate concentrations the ring may propagate without breaking up [10,11], the situation we





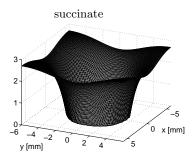


Fig. 1 Results of individual-based model presented in [13]. The propagating ring of cells (left), the concentration of aspartate (middle) and the concentration of succinate (right) at time 9 hours after inoculation. Reproduced from [13] with permission.

focus on in this paper. In [13] a hybrid model was developed in which cells are treated as individual agents and external chemicals as continuous fields. A snapshot from the model is reproduced in Figure 1, showing the propagating ring of cells, a "volcano-shaped" profile of chemoattractant aspartate and the concentration of the primary nutrient source (succinate).

Here, we formulate a PDE model based on transport equations for a velocity-jump process. For simplicity we restrict to a one-dimensional geometry, representing either the radial spread of cells away from the inoculation site (in the context of the above experiments) or the movement of a band within a capillary tube. Since $E.\ coli$ runs with a (more or less) constant speed $s=10-20\mu m/sec$, we restrict their velocity to two values in the one-dimensional model, namely $v=\pm s$, where s is the constant speed. The bacterial population is described by the two density functions, $p^\pm(x,\mathbf{y},\mathbf{z},t)$, giving the density of cells at point x, velocity $v=\pm s$ and internal state $[\mathbf{y},\mathbf{z}]$. The internal state here is stated with respect to two vectors: \mathbf{y} describing signal transduction and \mathbf{z} describing cellular metabolism. The coordinates of vector \mathbf{y} represent the concentrations of various proteins in the cell and receptor states that are involved in the signal transduction. The coordinates of the metabolic vector \mathbf{z} may include concentrations of the components in the TCA cycle and ATP. Detailed models of the signal transduction process have been developed [5,32] and are typically written as systems of ordinary differential equations

$$\frac{\mathrm{d}\mathbf{y}}{\mathrm{d}t} = \mathbf{f}(\mathbf{y}, S),\tag{4}$$

where $\mathbf{y} \in \mathbb{R}^q$, $\mathbf{f} = (f_1, f_2, \dots, f_q) : \mathbb{R}^{q+1} \to \mathbb{R}^q$ is a given right-hand side and S(x,t) describes the concentrations of external signal at point x and time t. These dynamical systems have bounded solutions of \mathbf{y} for $t \in [0, \infty]$, given proper initial value, which corresponds to the fact that biological materials are conserved and do not blow up. The ensuing high-dimensionality of \mathbf{y} hinders further mathematical and numerical analysis, however, it is possible to substitute the general model (4) with a low-dimensional system that captures essential features of the internal dynamics while still providing valuable biological insight. For example, a simplified two-dimensional toy model of the form (4) has been previously used to relate microscopic parameters of signal transduction and motor behaviour (i.e. excitation, adaptation times and turning frequency) with coefficients in the macroscopic partial differential equation (1) for shallow signal gradient [15,16,35–37]. Similar questions for models of eukaryotic cells have also been addressed in [17,37]. In Section 3, we will assume fast signal transduction and simplify the model by eliminating the signal transduction variables, thus we do not specify the explicit form of \mathbf{f} here. In this section, however, we state the general model using (4) and prove the global existence of its solutions, under the general assumption that (4) has bounded solutions in time for biologically realistic initial conditions, specifically, there exists a non-decreasing function $K(\cdot)$ such that

$$|\mathbf{y}(t)| \le K \left(\sup_{\tau \in [0,t]} \sup_{x \in \mathbb{R}} |S(x,\tau)| \right) \quad \text{for } |\mathbf{y}(0)| \le K \left(\sup_{x \in \mathbb{R}} |S(x,0)| \right).$$
 (5)

The dynamics of the metabolic internal variables z can, in general, be described by a system of ODEs in a similar vein to (4). The metabolic rates of the cell in turn depend on these internal variables. To reflect the

experiments in [10,11,9], where the signal S(x,t) is aspartate and the food F(x,t) is succinate, we propose here a cartoon description below with two variables $\mathbf{z} = (z_1, z_2)$, satisfying

$$\frac{\mathrm{d}z_i}{\mathrm{d}t} = g_i(\mathbf{z}, F), \qquad i = 1, 2. \tag{6}$$

The metabolic processes to incorporate include: (i) bacteria consume succinate F(x,t); (ii) cells secrete aspartate S(x,t); and (iii) starving bacteria consume aspartate S(x,t). To capture these processes, we assume an internal variable z_1 is produced from F (succinate) which subsequently generates aspartate S via the following straightforward metabolic pathway

$$F \to z_1 \to S$$
.

The variable z_1 may stand for fumarate in the TCA cycle, and low levels of z_1 correspond to a succinatestarved state in which case the cell may switch to consume aspartate instead [9]. We assume that z_1 catalytically influences production of a hypothetical "starving variable", z_2 , according to

$$\emptyset \xrightarrow{z_1} z_2 \to \emptyset$$
.

Here, \emptyset represents reactants/products assumed to be in excess. We assume mass action kinetics thus the functional forms for $g_i(\mathbf{z}, F)$ are linear in z_1 and z_2 . We assume that

$$g_1(\mathbf{z}, F) = \frac{F(x, t) - z_1}{t_f}, \qquad g_2(\mathbf{z}, F) = \frac{z_1 - z_2}{t_m},$$
 (7)

where t_f is the characteristic time scale for the generation of the intermediate metabolic variable z_1 , which can be seconds or fraction of seconds, and t_m is the characteristic time scale for generation of the starving variable z_2 , which is about 20 minutes [9].

Considering (4) and (6), the evolution of $p^{\pm}(x, \mathbf{y}, \mathbf{z}, t)$ is described by the following equations

$$\frac{\partial p^{+}}{\partial t} + s \frac{\partial p^{+}}{\partial x} + \sum_{i=1}^{q} \frac{\partial}{\partial y_{i}} \left[f_{i}(\mathbf{y}, S) p^{+} \right] + \sum_{i=1}^{2} \frac{\partial}{\partial z_{i}} \left[g_{i}(\mathbf{z}, F) p^{+} \right] = \lambda(\mathbf{y}) \left[-p^{+} + p^{-} \right] + k(\mathbf{z}) p^{+}, \tag{8}$$

$$\frac{\partial p^{-}}{\partial t} - s \frac{\partial p^{-}}{\partial x} + \sum_{i=1}^{q} \frac{\partial}{\partial y_{i}} \left[f_{i}(\mathbf{y}, S) p^{-} \right] + \sum_{i=1}^{2} \frac{\partial}{\partial z_{i}} \left[g_{i}(\mathbf{z}, F) p^{-} \right] = \lambda(\mathbf{y}) \left[-p^{-} + p^{+} \right] + k(\mathbf{z}) p^{-}. \tag{9}$$

In the above, the bacterial turning frequency $\lambda(\mathbf{y})$ depends on the signal transduction variables while the cell proliferation rate $k(\mathbf{z})$ depends on the metabolic variables.

We assume that for higher values of z_2 cells consume succinate and secrete aspartate, while for lower values of z_2 cells consume aspartate instead. Therefore, the equations for aspartate (S) and succinate (F) are

$$\frac{\partial S}{\partial t} = D_S \frac{\partial^2 S}{\partial x^2} + \alpha F \int_{\mathbb{Z}} \int_{\mathbb{Y}} h(z_2) [p^+(\mathbf{y}, \mathbf{z}) + p^-(\mathbf{y}, \mathbf{z})] \, d\mathbf{y} \, d\mathbf{z}
-\beta S \int_{\mathbb{Z}} \int_{\mathbb{Y}} [1 - h(z_2)] [p^+(\mathbf{y}, \mathbf{z}) + p^-(\mathbf{y}, \mathbf{z})] \, d\mathbf{y} \, d\mathbf{z} - \gamma S,$$
(10)

$$\frac{\partial F}{\partial t} = D_F \frac{\partial^2 F}{\partial x^2} - \beta F \int_{\mathbb{Z}} \int_{\mathbb{Z}} h(z_2) [p^+(\mathbf{y}, \mathbf{z}) + p^-(\mathbf{y}, \mathbf{z})] \, d\mathbf{y} \, d\mathbf{z}.$$
 (11)

where $\alpha, \beta > 0, \gamma \ge 0$ and $h \equiv h(z_2) : [0, \infty) \to [0, 1]$ is an increasing function of z_2 . Two explicit forms for the function h will be considered: (i) a Heaviside function representing a simple switch,

$$h(z_2) = \begin{cases} 0 \text{ for } z_2 \leqslant z_c \\ 1 \text{ for } z_2 > z_c \end{cases}, \tag{12}$$

where the parameter z_c represents a critical threshold for conversion to a starving phenotype; and (ii) a simple linear form $h(z_2) = az_2$. We note that equation (10) describes both the production of the attractant

(aspartate) S by succinate-rich cells as well as its consumption by succinate-starved cells (when $h(z_2)$ is small) while equation (11) takes into account that succinate is the primary carbon source and will be consumed by cells when available. If γ is positive, then equation (10) also includes the degradation of aspartate (S) with the rate γ .

Motivated by a typical experimental set-up, we assume an initially uniform distribution of succinate and zero aspartate,

$$F(x,0) \equiv F_0 > 0,$$
 $S(x,0) \equiv 0.$ (13)

Cells are introduced at a single concentrated location and equally distributed into left- and right-moving populations (i.e. $p^+ = p^-$ at time t = 0).

As discussed above, PDE models for chemotaxis with growth terms can have travelling wave solutions [25, 29], however the main goal of the present paper lies in determining whether "purely-chemotactic" travelling waves are possible in the absence of singular chemotactic sensitivities and unbounded velocities. We therefore simplify (8)–(9) by assuming

$$k(\mathbf{z}) \equiv 0 \tag{14}$$

for the remainder of this paper. We note that the above imposes distinct biological considerations for different experimental set-ups. For the bands of bacteria observed when inoculated within the quasi one-dimensional geometry of a capillary tube, e.g. [2–4], the above simply assumes that no cell proliferation occurs. For the spreading rings seen when placed into the center of a Petri dish it implicitly postulates that the stretch of the ring caused by wave movement is exactly compensated by the growth of cell number through proliferation.

Before we proceed to address the issue of travelling waves, we demonstrate the global existence of solutions to (8)–(11) with condition (14) under suitable growth assumptions:

Theorem 1 Let us assume (5), (7), (14) and that initial conditions satisfy

$$p_0^+ \in L^1 \cap L^\infty(\mathbb{R} \times \mathbb{R}^q \times \mathbb{R}^2), \quad p_0^- \in L^1 \cap L^\infty(\mathbb{R} \times \mathbb{R}^q \times \mathbb{R}^2), \quad F_0 \in L^\infty(\mathbb{R}) \quad and \quad S_0 \in L^\infty(\mathbb{R}),$$

and

$$p_0^{\pm}(x, \mathbf{y}, \mathbf{z}) \equiv 0 \text{ for } |\mathbf{y}| \ge K(0),$$

where $K(\cdot)$ is given in (5). Let us also assume that $\lambda(\mathbf{y})$ is bounded and piecewise linear and that there exist non-negative continuous functions $\Pi_i(\cdot) \in C(\mathbb{R})$, i = 1, 2, satisfying

$$|\nabla_{\mathbf{v}} \cdot \mathbf{f}(\mathbf{y}, w)| \le \Pi_1(|w|), \qquad |\nabla_{\mathbf{z}} \cdot \mathbf{g}(\mathbf{z}, w)| \le \Pi_2(|w|).$$
 (15)

Then there exists a global weak solution of the system (8)–(11) satisfying, for all $t \geq 0$,

$$p^{+}(\cdot,\cdot,\cdot,t) \in L^{1} \cap L^{\infty}(\mathbb{R} \times \mathbb{R}^{q} \times \mathbb{R}^{2}), \quad p^{-}(\cdot,\cdot,\cdot,t) \in L^{1} \cap L^{\infty}(\mathbb{R} \times \mathbb{R}^{q} \times \mathbb{R}^{2}), \tag{16}$$

$$S(\cdot, t) \in L^{\infty}(\mathbb{R}), \qquad F(\cdot, t) \in L^{\infty}(\mathbb{R}),$$
 (17)

and initial conditions $p^+(\cdot,\cdot,\cdot,0)=p_0^+(\cdot,\cdot,\cdot), p^-(\cdot,\cdot,\cdot,0)=p_0^-(\cdot,\cdot,\cdot), S(\cdot,0)=S_0(\cdot)$ and $F(\cdot,0)=F_0(\cdot)$.

An auxiliary lemma necessary for the proof and a sketch of the proof of the above theorem are given in Appendix A. It is worth noting that the assumption (15) includes the cartoon model for metabolism given by (7) and that we do not require continuity in λ . The elliptic case where $D_S = D_F = \infty$ can also be studied using the methods from [8,14,23,21,22].

3 Travelling waves - dependence on the turning kernel

As discussed in Section 1, stationary travelling wave solutions are certainly possible in Keller-Segel type models (1)-(2) under either a singular chemotactic sensitivity or through the addition of an appropriate growth term. It is also anticipated that suitable $k(\mathbf{z})$ might lead to travelling solutions in (8)-(9), however here we remain focused on the zero growth case (14). To explore this, we employ a number of additional simplifying assumptions aimed at further improving the tractability of the model. As discussed in Section 2, we have $t_f \ll t_m$. Hence we reduce equations (8)-(9) through the approximation $t_f = 0$. Furthermore, considering that the adaptation time of signal transduction is of order seconds which is much smaller than $t_m \approx 20$ min, equations (8)-(9) can be further simplified by allowing cells to effectively sense the gradient of the external signal S (i.e. no explicit representation for the internal signal transduction variables). Denoting $z = z_2$, the equations for $p^+(x, z, t)$ and $p^-(x, z, t)$ reduce to

$$\frac{\partial p^{+}}{\partial t} + s \frac{\partial p^{+}}{\partial x} + \frac{\partial}{\partial z} \left(\frac{F - z}{t_{m}} p^{+} \right) = -\lambda \left(-\frac{\partial S}{\partial x} \right) p^{+} + \lambda \left(\frac{\partial S}{\partial x} \right) p^{-}, \tag{18}$$

$$\frac{\partial p^{-}}{\partial t} - s \frac{\partial p^{-}}{\partial x} + \frac{\partial}{\partial z} \left(\frac{F - z}{t_{m}} p^{-} \right) = \lambda \left(-\frac{\partial S}{\partial x} \right) p^{+} - \lambda \left(\frac{\partial S}{\partial x} \right) p^{-}. \tag{19}$$

Under the same simplifying assumptions (i.e. $z = z_2$ and no y), equations (10)–(11) are given by

$$\frac{\partial S}{\partial t} = D_S \frac{\partial^2 S}{\partial x^2} + \alpha F \int_{\mathbb{R}} h(z) [p^+(z) + p^-(z)] dz - \beta S \int_{\mathbb{R}} [1 - h(z)] [p^+(z) + p^-(z)] dz - \gamma S, \tag{20}$$

$$\frac{\partial F}{\partial t} = D_F \frac{\partial^2 F}{\partial x^2} - \beta F \int_{\mathbb{R}} h(z) [p^+(z) + p^-(z)] dz.$$
 (21)

The system of equations (18)–(21) is a simplification of a more general system (8)–(11) for which the existence of solutions was established in Theorem 1. However, since λ is assumed to directly depend on the signal gradient, the system (18)–(21) is not written in the form (8)–(11). Theorem 1 cannot be directly applied to establish that the system (18)–(21) is also well-posed. Consequently, we formulate the existence of solutions of the system (18)–(21) as the following theorem.

Theorem 2 Let initial conditions satisfy

$$p_0^+ \in L^1 \cap L^\infty(\mathbb{R} \times \mathbb{R}), \quad p_0^- \in L^1 \cap L^\infty(\mathbb{R} \times \mathbb{R}), \quad F_0 \in W^{2,r}(\mathbb{R}) \quad and \quad S_0 \in W^{2,r}(\mathbb{R}),$$

for all $1 \le r < \infty$. Let us assume that

$$\lambda(\zeta) \le C \left(1 + |\zeta| \right). \tag{22}$$

Then there exists a global weak solution of the system (18)-(21) satisfying, for all $t \geq 0$

$$p^+(\cdot,\cdot,t) \in L^1 \cap L^\infty(\mathbb{R} \times \mathbb{R}), \quad p^-(\cdot,\cdot,t) \in L^1 \cap L^\infty(\mathbb{R} \times \mathbb{R}),$$
 (23)

$$S(\cdot,t) \in W^{2,r}(\mathbb{R}), \quad F(\cdot,t) \in W^{2,r}(\mathbb{R}), \quad \text{for all } 1 \le r < \infty,$$
 (24)

and initial conditions $p^+(\cdot,\cdot,0)=p_0^+(\cdot,\cdot), p^-(\cdot,\cdot,0)=p_0^-(\cdot,\cdot), S(\cdot,0)=S_0(\cdot)$ and $F(\cdot,0)=F_0(\cdot)$.

The proof of this theorem is similar to the proof of Theorem 1. It is sketched in Appendix A. For the remainder of this section, we specify the turning rate as $\lambda : \mathbb{R} \to [0, \infty)$:

$$\lambda(\zeta) = \lambda_0 \left(1 + \frac{\zeta}{\kappa + |\zeta|} \right) \,, \tag{25}$$

where λ_0 is defined as the unbiased turning rate and κ is a sensitivity coefficient. We note that under the limit $\kappa \to \infty$, $\lambda(\zeta)$ simply becomes the constant turning rate function $\lambda(\zeta) = \lambda_0$. Conversely, under the limit $\kappa \to 0$, we obtain the switch turning rate:

$$\lambda(\zeta) = \begin{cases}
0, & \text{if } \zeta < 0, \\
\lambda_0, & \text{if } \zeta = 0, \\
2\lambda_0, & \text{if } \zeta > 0.
\end{cases}$$
(26)

Both (25) and (26) satisfy the growth estimate (22), i.e Theorem 2 implies the global existence of solutions to the system (18)–(21).

During the remainder of this section we present numerical solutions of (18)-(21) under the turning rate (25). For the numerical simulations we consider a one-dimensional domain [-L, L] with zero-flux boundary conditions. Under the *a priori* assumption that the uniform initial succinate concentration has been scaled to unity, we set

$$F(x,0) = 1,$$
 $S(x,0) = 0.$ (27)

From (21) we note that for biologically relevant cases, F is bounded between 0 and 1 and the crucial range for our internal variable is therefore $z \in [0, 1]$. We choose h(z) = z and, once again taking an a priori scaling assumption, we set

$$p^+(x,z,0) = p^-(x,z,0) = e^{-ax^2}e^{-b(1-z)^2},$$

Under suitably large values of a and b, the above imposes an initial population of cells dropped into the center of the domain and of a nonstarving phenotype (i.e. $h(z) \sim 1$).

Motivated by typical experimental conditions, we consider a one-dimensional domain of length 8 cm (L=4) and zero-flux boundary conditions. We set a=1000, b=2000 while fixing the majority of parameters at the following set of biologically relevant values: $s=10\,\mu\mathrm{m~s^{-1}}, \, \lambda_0=1\,\mathrm{s^{-1}}, \, t_m=30\,\mathrm{min}$ and $D_S=D_F(=D)=10^{-5}\,\mathrm{cm^2~s^{-1}}$. We note that under the a priori scaling assumptions above, parameters $\alpha,\,\beta$ and γ all have dimension 1/T and we set $\alpha=\beta=1000/\mathrm{hour}$ with $\gamma=0$. Note that the high values for α and β model the scenario in which succinate becomes rapidly depleted at the initial drop site.

To solve the equations we adopt a Method of Lines approach. Space $(x \in [-4, 4])$ and the internal variable $(z \in [0, 1])$ are both discretized using uniform meshes of discretization lengths $\Delta x = 0.004$ cm and $\Delta z = 0.01$, respectively. Cellular movement terms are discretized with third order upwinding, augmented by a Van Leer flux limiting scheme to maintain positivity of solutions. The internal variable terms in the cell equation are discretized with a first order upwinding scheme. The integral terms in the succinate/aspartate equations (20)-(21) are approximated by a simple trapezoidal scheme while diffusion terms are solved via a second order central difference scheme. The resultant system of ODEs is integrated in time using the ROWMAP stiff system solver [33] using absolute and relative error tolerances fixed at 10^{-9} . We note that similar methods have been successfully adopted to solve a number of related equations (e.g. see [18,30]). Validation of the numerical scheme has been performed through varying both discretization lengths and error tolerances, as well as employing an explicit time-stepping scheme to solve the ODE system.

3.1 Constant turning rates

We first consider the case with a constant turning rate $\lambda(\zeta) = \lambda_0$. This corresponds to $\kappa \to \infty$ in (25). Here, there is no bias in the response of cells to the aspartate gradient and we expect the bacteria to simply disperse from the initial drop location. In the left column of Figure 2 we plot the spatio-temporal evolution for the model variables, while in the right column we plot the cross-sectional profiles of the same variables at the specific time points t=1 hour (dotted line), t=12 hours (dash-dot line), t=24 hours (dashed line), t=36 hours (solid line) and t=48 hours (thick solid line). From top to bottom, the variables plotted represent the sum of right- and left-moving cells $(p^+ + p^-)$ integrated over the internal variable (i.e. the macroscopic cell density $n=\int (p^+ + p^-)dz$), the sum of right- and left-moving cells $(p^+ + p^-)$ integrated over space (i.e. the distribution of cells across the internal variable), the aspartate concentration and the succinate concentration.

Cells quickly (t=1 hour profiles) deplete the available succinate (Fig. 2, bottom row) while producing aspartate (third row). Within areas of depleted succinate, cell starvation sets in accompanied by the subsequent metabolic shift to aspartate consumption (implied by the shift in the distribution of the cells with respect to the internal variable, second row). By t=12 hours, the aspartate is also depleted at the initial drop location. With zero chemotactic bias, cells undergo an unbiased random walk, resulting in the diffusive spread of cells from the initial drop location (Fig. 2, top row).

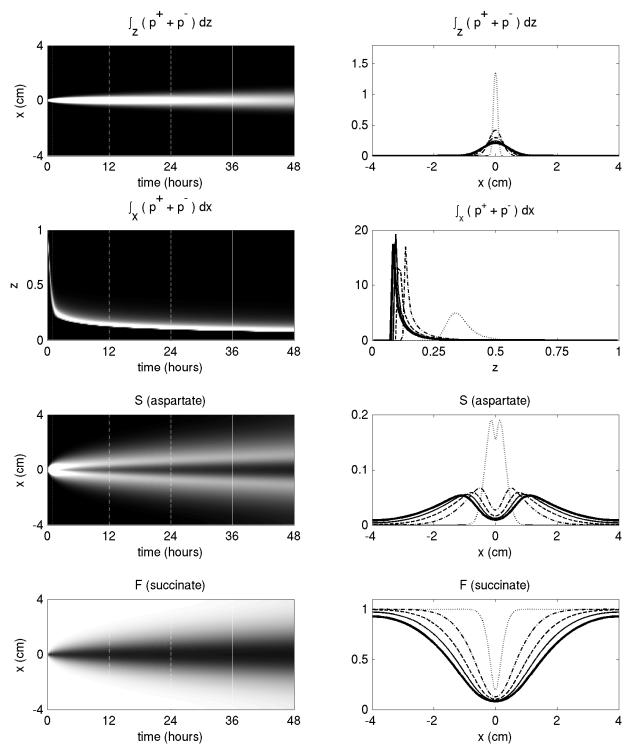


Fig. 2 Numerical simulations showing evolution of (18)-(21) under a constant turning rate (λ_0) . Left column show the spatio-temporal evolution of key variables, with brightness representing the magnitude of the variables. Right column plots the profiles at times t=1 (dotted line), 12 (dash-dot), 24 (dashed), 36 (solid) and 48 (thick solid) hours. Top row: macroscopic cell density, Second row: distribution of cells with respect to the internal variable z, Third row: aspartate concentration, Bottom row: succinate concentration. Model parameters and numerical details as described in text.

3.2 Aspartate chemotaxis: Nonconstant turning rates

We now incorporate chemotactic responses to aspartate gradients via the nonlinear turning rate (25) under varying κ . We note that smaller κ leads to more significant responses under shallow signal gradients. Note that in the limit $\kappa \to 0$ we obtain the switch turning rate function (26), corresponding to infinite sensitivity to the signal (which is represented by the rate of change of λ at 0, i.e., $\lambda'(0)$ for λ differentiable).

In Fig. 3 we plot numerical simulations for (18)-(21) with (25) under the previously defined parameter values and $\kappa=1.0$. The addition of aspartate chemotaxis dramatically alters solution behaviour. In the initial phase (t=1 hour), the population remains concentrated near the initial drop location: rapid succinate depletion leads to aspartate production and chemotactic-induced aggregation of the population. The low succinate levels also induce a shift to a starving phenotype and subsequent aspartate consumption. Correspondingly, aspartate also becomes depleted at the inoculation site with aspartate maxima moving outwards from the inoculation site. The chemotactic response allows cells to keep pace with the aspartate maxima, generating bands of bacteria that migrate outwards. Note, however, that a certain fraction of the population are left within the tail of the band (where the aspartate gradient is low) – compare Fig. 4 (a) with (b) for an expanded view of the tail– resulting in the gradual reduction of the peak macroscopic density. This is clearly consistent with the snapshot of the hybrid based model of [13] shown in Figure 1. Nevertheless, this decrease remains relatively small on experimentally relevant timescales.

We further investigate the dependence of the band profile on the sensitivity of cells to the chemoattractant. In Fig. 4 we plot the bacterial bands under a range of κ values. Larger values (e.g. Fig. 4 (c), $\kappa=10.0$) result in rapidly dispersing bands with the peak density dropping rapidly as it moves radially outwards. Reductions in κ (e.g. Fig. 4 (d), $\kappa=0.1$) result in a more tightly maintained band that migrates with almost constant speed. Of further remark is the noticeably slower movement of the band under lower values of κ .

From a biological perspective, these results are clearly consistent with the experimental system described earlier, validating our modelling process. In the next section we show analytically that the migrating bands observed numerically here do not stabilize into travelling bands and eventually damp out, however in the limit $\kappa \to 0$ the migrating band does stabilize.

4 Travelling wave analysis

In this section, we analyze the existence of travelling wave solutions of the system (18)-(21) under different forms of turning rate λ and compare the analytical results with the numerical solutions presented in Section 3. We assume $\lambda(0) = \lambda_0 > 0$ throughout the section, as suggested by biological observations. For analytical convenience, we define the z-moments,

$$n^+(x,t) = \int_{\mathbb{R}} p^+(x,z,t) \mathrm{d}z, \quad n^-(x,t) = \int_{\mathbb{R}} p^-(x,z,t) \mathrm{d}z,$$
$$n_z^+(x,t) = \int_{\mathbb{R}} z p^+(x,z,t) \mathrm{d}z, \quad n_z^-(x,t) = \int_{\mathbb{R}} z p^-(x,z,t) \mathrm{d}z,$$

so the macroscopic cell density n satisfies $n = n^+ + n^-$. We further define,

$$j = s(n^+ - n^-), \qquad n_z = n_z^+ + n_z^-, \qquad j_z = s(n_z^+ - n_z^-).$$

We denote

$$\lambda_1(\zeta) \equiv \lambda(\zeta) - \lambda(-\zeta)$$
 and $\lambda_2(\zeta) = \lambda(\zeta) + \lambda(-\zeta)$.

Then by integrating (18) – (19) over z, and adding (resp. subtracting and multiplying by s) the resulting equations, we obtain

$$\frac{\partial n}{\partial t} + \frac{\partial j}{\partial x} = 0,\tag{28}$$

$$\frac{\partial j}{\partial t} + s^2 \frac{\partial n}{\partial x} = s\lambda_1 \left(\frac{\partial S}{\partial x} \right) n - \lambda_2 \left(\frac{\partial S}{\partial x} \right) j. \tag{29}$$

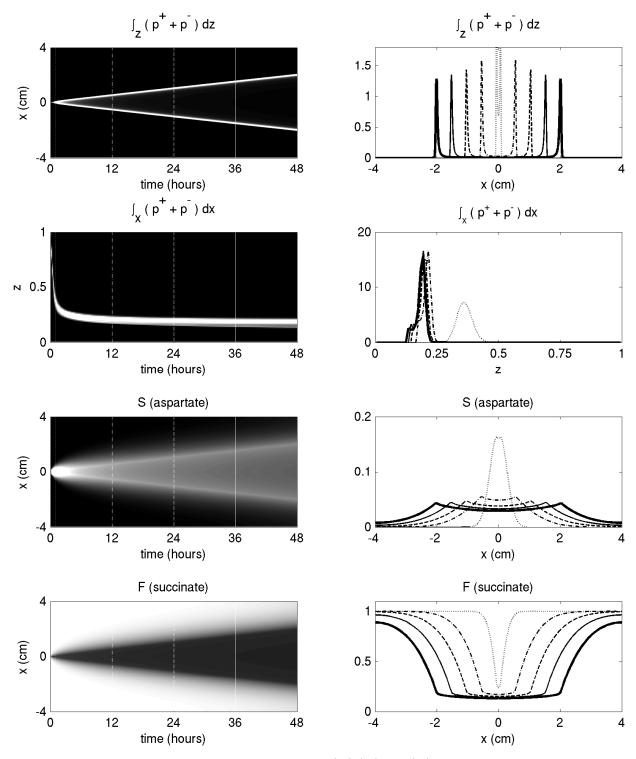


Fig. 3 Numerical simulations showing evolution of system (18)-(21) and (25) with $\kappa=1.0$. Left column show the spatio-temporal evolution of key variables while right column plots the profiles at times t=1 (dotted line), 12 (dash-dot), 24 (dashed), 36 (solid) and 48 (thick solid) hours. Top row: macroscopic cell density, Second row: distribution of cells with respect to the internal variable z, Third row: aspartate concentration, Bottom row: succinate concentration. Model parameters and numerical details as described in text.

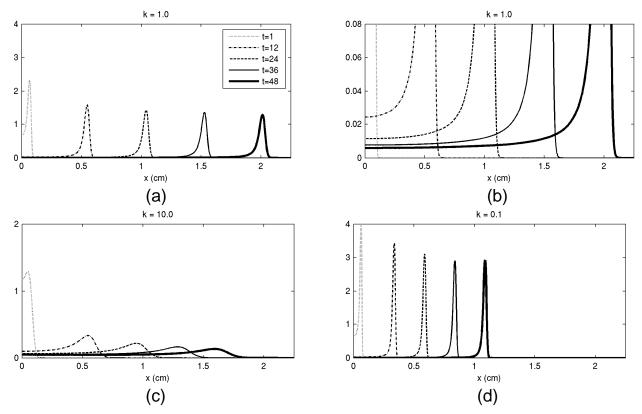


Fig. 4 Numerical simulations of (18)-(21) and (25) showing evolution of the macroscopic cell density under varying κ . (a) $\kappa=1$, (b) Expanded vertical axis view of $\kappa=1$ showing fraction of population left in the wake of the migrating band, (c) $\kappa=10$, (d) $\kappa=0.1$. For clarity, the solutions are plotted on the half domain $x\geq 0$. For each figure we plot solution profiles at t=1 (dotted), 12 (dash-dot), 24 (dashed), 36 (solid) and 48 (thick solid) hours. Other model parameters and numerical details as described in text.

Multiplying (18) – (19) by z, integrating over z, and adding (resp. subtracting) the resulting equations, we get

$$\frac{\partial n_z}{\partial t} + \frac{\partial j_z}{\partial x} = \frac{F}{t_m} n - \frac{1}{t_m} n_z,\tag{30}$$

$$\frac{\partial j_z}{\partial t} + s^2 \frac{\partial n_z}{\partial x} = \frac{F}{t_m} j - \frac{1}{t_m} j_z + s \lambda_1 \left(\frac{\partial S}{\partial x} \right) n_z - \lambda_2 \left(\frac{\partial S}{\partial x} \right) j_z. \tag{31}$$

Equations (28), (29) are equivalent to

$$\frac{\partial^2 n}{\partial t^2} - s^2 \frac{\partial^2 n}{\partial x^2} = -s \frac{\partial}{\partial x} \left[\lambda_1 \left(\frac{\partial S}{\partial x} \right) n \right] + \frac{\partial}{\partial x} \left[\lambda_2 \left(\frac{\partial S}{\partial x} \right) j \right],$$

from which we see that the hyperbolic chemotaxis model can only be reduced to classical chemotaxis equations when the turning rate is symmetric about $\lambda(0) = \lambda_0$ (i.e. when $\lambda(\zeta) - \lambda_0$ is an odd function of ζ). To simplify equations (20), (21), we define the average value of h at each point x and time t by

$$H(x,t) = \int_{\mathbb{R}} h(z)[p^{+}(x,z,t) + p^{-}(x,z,t)]dz,$$

which represents the macroscopic density of the non-starving population if we regard h(z) as the probability to be non-starving for cells with state variable z. Equations (20), (21) subsequently read as

$$\frac{\partial S}{\partial t} = D_S \frac{\partial^2 S}{\partial x^2} + \alpha F H - \beta S (n - H) - \gamma S, \qquad (32)$$

$$\frac{\partial F}{\partial t} = D_F \frac{\partial^2 F}{\partial x^2} - \beta F H \,. \tag{33}$$

In the remaining of this section, we first introduce the traveling wave ansatz, and then prove that as a necessary condition for traveling wave solutions, the turning rate λ must be discontinuous at $\xi = 0$, and this necessary condition is independent of the chemical dynamics, i.e., the equations for S and F. This strictly proves that for $\kappa \neq 0$ in (25), the numerical waves will not stabilize to constant magnitude and speed. We finally study the existence of traveling wave solutions with the limiting turning rate (26) for two types of traveling waves:

Case I: no-starvation traveling waves. In this scenario, none of the cells starve, i.e. $p^{\pm}(x, z, t) \equiv 0$ for $z \leq z_c$ when h(z) is given by (12). Therefore $H \equiv n$ and $F \geq z_c$ globally. The system (28)-(29), (32)-(33) subsequently becomes a closed system of four equations for four unknowns n, j, S and F.

Case II: traveling waves with starvation. In this case, equations (30)-(31) cannot be decoupled from the system (28) – (33) as for Case I. We note that the analysis conducted corresponds to the numerical exploration in Section 3 where we assumed $0 \le \min F \le \max F \le 1$ and adopted the simple linear form h(z) = z. Hence we have $H = n_z$ and (28) – (33) is a closed system of six equations for six unknowns n, j, n_z , j_z , S and F.

For the simplicity of the analysis we assume $D_S = D_F = 0$ here. While we believe similar results are true for $D_S > 0$, $D_F > 0$, this remains the subject for future investigations.

4.1 Travelling wave ansatz

We take the travelling wave ansatz (with $0 < c \le s$),

$$n(x,t) = \mathcal{N}(x-ct), \quad j(x,t) = \mathcal{J}(x-ct), \quad S(x,t) = \mathcal{S}(x-ct), \quad H(x,t) = \mathcal{H}(x-ct),$$

$$n_z(x,t) = \mathcal{N}_z(x-ct), \quad j_z(x,t) = \mathcal{J}_z(x-ct), \quad F(x,t) = \mathcal{F}(x-ct),$$

and substitute into equations (28)–(33). From (28) we obtain

$$-c\mathcal{N}' + \mathcal{J}' = 0,$$

which describes a conservation condition for the total cell mass. Assuming $\mathcal J$ and $\mathcal N$ decay to zero at infinity, the above implies

$$\mathcal{J} = c\mathcal{N}.\tag{34}$$

If c=s then, from equation (34) and the definitions of n and j we obtain $n^-=0$ and $n=n^+$: all cells swim to the right and tumbling does not occur irrespective of the signal. Therefore $\mathcal{N}(x-st)=n(x,t)=n^+(x,t)=n(x-st,0)$ and $\mathcal{N}_z(x-st)=n_z(x,t)=n_z^+(x,t)=n_z(x-st,0)$. This case is trivial and we neglect it from further consideration. For the remainder of the paper, we look for travelling wave solutions in which 0 < c < s. Applying the traveling wave ansatz to (29)–(33) and using (34) we obtain

$$\mathcal{N}' = \frac{1}{s^2 - c^2} (s\lambda_1(\mathcal{S}') - c\lambda_2(\mathcal{S}'))\mathcal{N},\tag{35}$$

$$\mathcal{N}'_z = \frac{1}{s^2 - c^2} \left[\frac{2c}{t_m} \mathcal{F} \mathcal{N} - \frac{c}{t_m} \mathcal{N}_z - \frac{1}{t_m} \mathcal{J}_z + s\lambda_1(\mathcal{S}') \mathcal{N}_z - \lambda_2(\mathcal{S}') \mathcal{J}_z \right],\tag{36}$$

$$\mathcal{J}_z' = \frac{1}{s^2 - c^2} \left[\frac{s^2 + c^2}{t_m} \mathcal{F} \mathcal{N} - \frac{s^2}{t_m} \mathcal{N}_z - \frac{c}{t_m} \mathcal{J}_z + cs\lambda_1(\mathcal{S}') \mathcal{N}_z - c\lambda_2(\mathcal{S}') \mathcal{J}_z \right], \tag{37}$$

and

$$-cS' = D_S S'' + \alpha \mathcal{F} \mathcal{H} - \beta \mathcal{S} (\mathcal{N} - \mathcal{H}) - \gamma \mathcal{S}, \tag{38}$$

$$-c\mathcal{F}' = D_F \mathcal{F}'' - \beta \mathcal{F} \mathcal{H}. \tag{39}$$

Steady states of the system satisfy $(\mathcal{N}, \mathcal{N}_z, \mathcal{J}_z, \mathcal{S}, \mathcal{F}) = (0, 0, 0, \mathcal{S}_s, \mathcal{F}_s)$. Travelling wave solutions correspond to heteroclinic orbits between different steady states, i.e. solutions of the system that satisfy

$$\lim_{\xi \to \pm \infty} \mathcal{N}(\xi) = \lim_{\xi \to \pm \infty} \mathcal{N}_z(\xi) = \lim_{\xi \to \pm \infty} \mathcal{J}_z(\xi) = 0,$$

$$\lim_{\xi \to \pm \infty} \mathcal{F}(\xi) = F_{\pm},$$

$$\lim_{\xi \to \pm \infty} \mathcal{S}(\xi) = \mathcal{S}_{\pm} \text{ with } \mathcal{S}_{+} = 0.$$
(40)

4.2 A necessary condition for travelling wave solutions

In Section 3 travelling wave-like solutions were numerically observed under the nonlinear function (25). For $\kappa > 0$, these solutions decayed slowly with the decay rate decreasing as $\kappa \to 0$. Our speculation was that in the limit $\kappa \to 0$ travelling wave solutions may exist. In the following lemma we show from equation (35) that the existence of travelling wave solutions necessitates λ to be discontinuous at 0. Thus, for the turning rate (25) with $\kappa > 0$, steady travelling waves in the strict mathematical sense do not exist.

Lemma 1 A nontrivial (i.e. $c \neq 0, \pm s$) continuous travelling wave solution of (28)–(33) is only permissible when $\lambda(\zeta)$ is discontinuous at $\zeta = 0$.

Proof. Denoting $V = \mathcal{S}'$, equation (35) reads

$$\mathcal{N}' = \frac{1}{s^2 - c^2} (s\lambda_1(V) - c\lambda_2(V)) \mathcal{N}. \tag{41}$$

We assume $\lambda(\zeta)$ is continuous at $\zeta = 0$ and derive a contradiction. First assume that $\mathcal{N} > 0$ in the whole domain. By the boundary conditions, $\mathcal{N} \to 0$ as $\xi \to -\infty$, therefore we have $\mathcal{N}'(\xi_j) > 0$ for $\xi_j < 0$ and $\lim_{j\to\infty} \xi_j = -\infty$, which means $s\lambda_1(V(\xi_j)) - c\lambda_2(V(\xi_j)) > 0$. However, since $V \to 0$ as $\xi \to -\infty$, by the continuity of λ , $s\lambda_1(V) - c\lambda_2(V) \to -2c\lambda(0) < 0$ as $\xi \to -\infty$ which gives a contradiction. Hence there is a finite negative number ξ_0 such that n = 0 when $\xi \leq \xi_0$, and n is not always equal to 0 for $\xi > \xi_0$. However, this is inconsistent with the uniqueness of the solution to equation (41), giving a contradiction. Therefore $\lambda(\zeta)$ can not be continuous at $\zeta = 0$.

In the limiting case $\kappa \to 0$, the nonlinear turning rate (25) becomes the switch turning rate function given by (26). In the next section we investigate the existence of travelling wave solutions under this specific turning rate.

4.3 Travelling waves for the switch turning rate (26)

For λ given by (26), λ_1 and λ_2 are given by

$$\lambda_1(\zeta) = \begin{cases} -2\lambda_0, & \zeta < 0 \\ 0, & \zeta = 0 \\ 2\lambda_0, & \zeta > 0 \end{cases}, \qquad \lambda_2(\zeta) \equiv 2\lambda_0. \tag{42}$$

From the numerical investigation, we speculate that there exist travelling wave solutions that have a single wave peak of S and n in both cases I and II for certain parameters, and in the following we seek to prove this conjecture under the assumption $D_S = D_F = 0$ by constructing the solutions. Let us denote

 $Y_S = \{ f \in C^1(\mathbb{R}); f \text{ is monotonically decreasing for } \xi > 0 \text{ and increasing for } \xi < 0, \lim_{\xi \to \infty} f(\xi) = 0 \}.$

We translate the coordinate system as necessary such that S peaks at $\xi = 0$, i.e., arg $\max_{\xi \in \mathbb{R}} S(\xi) = 0$. Notice that using the turning kernel (26), the equations (35)-(37) for \mathcal{N} , \mathcal{N}_z and \mathcal{J}_z only depend on the sign of \mathcal{S}' . Therefore assuming $S \in Y_S$, Equations (35)-(37) become

$$\mathcal{N}' = -\sigma_2 \mathcal{N},\tag{43}$$

$$m' = -Am + \mathcal{F}\mathcal{N}a,\tag{44}$$

for $\xi > 0$ (S' < 0 therefore $\lambda_1 = -2\lambda_0$) and

$$\mathcal{N}' = \sigma_1 \mathcal{N},\tag{45}$$

$$m' = Bm + \mathcal{F}\mathcal{N}a,\tag{46}$$

for $\xi < 0$ (S' > 0 therefore $\lambda_1 = 2\lambda_0$). Here

$$\sigma_1 = \frac{2\lambda_0}{s+c}, \qquad \sigma_2 = \frac{2\lambda_0}{s-c}, \qquad m = \begin{pmatrix} \mathcal{N}_z \\ \mathcal{J}_z \end{pmatrix},$$

and

$$A = \frac{1}{s^2 - c^2} \begin{pmatrix} 2\lambda_0 s + ct_m^{-1} & 2\lambda_0 + t_m^{-1} \\ 2\lambda_0 cs + s^2 t_m^{-1} & 2\lambda_0 c + ct_m^{-1} \end{pmatrix}, \qquad a = \frac{1}{t_m (s^2 - c^2)} \begin{pmatrix} 2c \\ s^2 + c^2 \end{pmatrix},$$

$$B = \frac{1}{s^2 - c^2} \begin{pmatrix} 2\lambda_0 s - ct_m^{-1} & -2\lambda_0 c - ct_m^{-1} \\ 2\lambda_0 cs - s^2 t_m^{-1} & -2\lambda_0 c - ct_m^{-1} \end{pmatrix}.$$

These equations are linear in \mathcal{N} , \mathcal{N}_z and \mathcal{J}_z and hence we can solve them in terms of \mathcal{F} by treating the speed c as a parameter. The following Lemma gives the solution to \mathcal{N} and predicts waves with a sharp wavefront and a shallower tail, consistent with the simulations in Section 3.

Lemma 2 Assume the system (28)-(33) has traveling wave solutions with a single peak of S, then N is of the form

$$\mathcal{N}(\xi) = \begin{cases} n_0 e^{\sigma_1 \xi}, & \xi \le 0; \\ n_0 e^{-\sigma_2 \xi}, & \xi > 0. \end{cases}$$
 (47)

where $n_0 = \mathcal{N}(0)$.

Proof. This follows directly from integrating equations (43) and (45).

Let N_0 denote the total cell population $N_0 = \int_{-\infty}^{\infty} \mathcal{N} d\xi$, then from (47), we obtain $N_0 = n_0 s/\lambda_0$. In the following we determine the existence of traveling wave solutions of the two types and the speed of the wave as a function of the model parameters under the assumption $D_S = D_F = 0$.

4.3.1 Case I: Travelling waves without starvation. In this section, we state the main result for the existence of the no-starvation traveling wave solutions, that is, $\min F = F_- > z_c$ where z_c is the switching threshold in the function h given by (12). Hence we obtain $\mathcal{H} = \mathcal{N}$, and by assuming $D_S = D_F = 0$, (38)–(39) read

$$-cS' = \alpha \mathcal{F} \mathcal{N} - \gamma \mathcal{S},\tag{48}$$

$$-c\mathcal{F}' = -\beta \mathcal{F} \mathcal{N}. \tag{49}$$

We show that a nonzero linear degradation of the attractant is necessary for the existence of a travelling wave solution. We define the auxiliary function

$$I(\theta, z) = ze^{\theta z} (\theta z)^{-(1+z)} \int_0^{\theta z} \eta^z e^{-\eta} d\eta.$$

It can be written as

$$I(\theta,z) = z e^{\theta z} (\theta z)^{-(1+z)} \, \overline{\gamma}(z+1,\theta z)$$

where $\overline{\gamma}(z+1,\theta z)$ is the so called lower incomplete gamma function which is defined by

$$\overline{\gamma}(q_1, q_2) = \int_0^{q_2} \eta^{q_1 - 1} e^{-\eta} d\eta.$$
 (50)

Notice that if $\gamma = 0$ then immediately from (48), $S' \leq 0$ and S non-increasing in the whole domain, therefore there does not exist traveling wave solution with min $F = F_- > z_c$ and $S \in Y_S$. In the following theorem, we consider the case $\gamma > 0$.

Theorem 3 Assume $D_S = D_F = 0$, $\gamma > 0$, and assume h, λ are given by (12), (26), then there exist a traveling wave solution with min $F = F_- > z_c$ and $S \in Y_S$ if and only if there exists $\overline{\tau}_2$ such that

$$I\left(\frac{\beta N_0 \lambda_0}{s\gamma}, \bar{\tau}_2\right) = 1, \quad \bar{\tau}_2 > \frac{s\gamma}{\beta N_0 \lambda_0},\tag{51}$$

and

$$F_{+} \exp\left[-\frac{\beta N_0}{s} - 2\bar{\tau}_2 \frac{\beta N_0 \lambda_0}{s\gamma}\right] > z_c. \tag{52}$$

Furthermore the speed of the traveling wave is uniquely determined as

$$c = \frac{s\gamma}{\gamma + 2\lambda_0 \overline{\tau_2}},\tag{53}$$

and the traveling wave solution \mathcal{N} , \mathcal{S} and \mathcal{F} are explicitly given by (47), and

$$S = \begin{cases} S_0 e^{\frac{\gamma}{c}\xi} \left(1 - \tau_1 e^{-t_1} t_1^{-1+\tau_1} \int_{t_1}^{t_1 e^{\sigma_1 \xi}} \eta^{-\tau_1} e^{\eta} d\eta \right), & \xi \le 0, \\ S_0 e^{\frac{\gamma}{c}\xi} \left(1 + \tau_2 e^{t_2} t_2^{-1-\tau_2} \int_{t_2}^{t_2 e^{-\sigma_2 \xi}} \eta^{\tau_2} e^{-\eta} d\eta \right), & \xi > 0, \end{cases}$$

$$(54)$$

$$\mathcal{F} = \begin{cases} \mathcal{F}_0 \exp\left[t_1 \left(e^{\sigma_1 \xi} - 1\right)\right], & \xi \le 0, \\ \mathcal{F}_0 \exp\left[t_2 \left(1 - e^{-\sigma_2 \xi}\right)\right], & \xi > 0, \end{cases}$$
 (55)

where

$$t_1 = \frac{\beta N_0(s+c)}{2sc}, \quad t_2 = \frac{\beta N_0(s-c)}{2sc}, \quad \sigma_1 = \frac{2\lambda_0}{s+c}, \quad \sigma_2 = \frac{2\lambda_0}{s-c},$$

$$\mathcal{S}_0 = \mathcal{S}(0) = \alpha \mathcal{F}_0/\gamma, \quad \mathcal{F}_0 = \mathcal{F}(0) = F_+e^{-t_2}.$$

A sufficient condition for the existence of $\overline{\tau_2}$ is

$$I\left(\theta, \frac{1}{\theta}\right) = \frac{e}{\theta} \int_0^1 \eta^{\frac{1}{\theta}} e^{-\eta} d\eta < 1, \text{ with } \theta = \frac{\beta N_0 \lambda_0}{s\gamma}.$$
 (56)

For the integrity of the main text, we give the proof and formula in Appendix B, while a numerical illustration is given by Figure 5. We note that the width of the traveling band is on a spacial scale of millimeters, which agrees with the experimental findings [10,11]. We also note that in this numerical example, the parameters used satisfies the conditions in Theorem 3 and the wave speed is within the experimental range, i.e., $c \sim 1-2$ mm/hour [10,11].

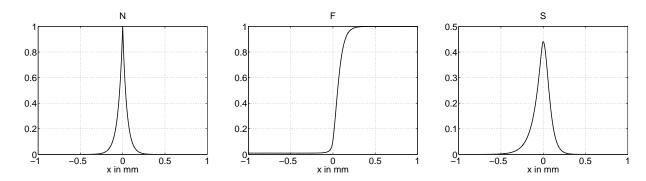


Fig. 5 Travelling waves under no starvation. The wave speed c is given by c = 1.5613 mm/hour while other parameters were set at $D_S = D_F = 0$ cm²/sec, $n_0 = N_0 \lambda_0 / s = 1$, $\alpha = \beta = 0.2/sec$, $\gamma = 0.05/sec$, $\lambda_0 = 1/sec$ and s = 10 μ m/sec.

4.3.2 Case II: Travelling waves with starvation. We seek travelling wave solutions for the case in which succinate-depleted cells convert to aspartate consumption. Here we focus on the case $\gamma = 0$ and h(z) = z as employed in the numerics. We note that this case is more complicated since it is also necessary to solve the equations for \mathcal{N}_z and \mathcal{J}_z . As for Case I, we assume D = 0 in the following analysis. The system (38)–(39) is

$$S' = -\frac{\alpha}{c} \mathcal{F} \mathcal{N}_z + \frac{\beta}{c} (\mathcal{N} - \mathcal{N}_z) S, \tag{57}$$

$$\mathcal{F}' = \frac{\beta}{c} \mathcal{F} \mathcal{N}_z. \tag{58}$$

Therefore the system (43), (44), (45), (46), (57) and (58) is a closed system of five equations for five unknowns $\mathcal{N}, \mathcal{N}_z, \mathcal{J}_z, \mathcal{S}$ and \mathcal{F} . In the following we first prove in Theorem 4 that given $\mathcal{S} \in Y_S$, the subsystem (43), (44), (45), (46) and (58) has a unique solution satisfying the boundary conditions (40) and give the forms of $\mathcal{N}, \mathcal{N}_z, \mathcal{J}_z, \mathcal{F}$ in terms of \mathcal{S} , then we tend to show that $\mathcal{S} \in Y_S$. Since the form for \mathcal{S} and \mathcal{S}'' are much more complicated than Case I, we only show numerically that $\mathcal{S} \in Y_S$ in Figure 6, the strict proof of this is left as future work.

Theorem 4 Assume $S \in Y_S$, treating c as a parameter, then the system (43), (44), (45), (46), and (58) has a unique bounded solution that satisfies the boundary conditions (40) with $\mathcal{N}(0) = n_0$, $\mathcal{F}(0) = \mathcal{F}_0$ and \mathcal{F} monotonically increasing. In addition, if

$$F_0 \exp\left[\frac{\beta N_0(s-c)}{2sc}\right] \le 1,\tag{59}$$

then $F_+ = \lim_{\xi \to +\infty} \mathcal{F}(\xi) \leq 1$.

The proof of Theorem 4 is given in Appendix C.

Given \mathcal{N} , \mathcal{N}_z , \mathcal{J}_z and \mathcal{F} , then \mathcal{S} can be expressed as

$$S(\xi) = \exp\left[\frac{\beta}{c} \int_0^{\xi} (\mathcal{N} - \mathcal{N}_z) d\zeta\right] \left(S_0 - \frac{\alpha}{c} \int_0^{\xi} \mathcal{F} \mathcal{N}_z \exp\left[-\frac{\beta}{c} \int_0^{\zeta} (\mathcal{N} - \mathcal{N}_z) d\eta\right] d\zeta\right), \tag{60}$$

with

$$S_0 = \frac{\alpha \mathcal{F}_0 \mathcal{N}_z(0)}{\beta (n_0 - \mathcal{N}_z(0))} \tag{61}$$

determined by S'(0) = 0. From the expression we see that S is bounded in $\xi \in \mathbb{R}$ given (59). To prove that the solutions given in Theorem 4 can be extended to a traveling wave solution with starvation by this

formula, we need to determine c with 0 < c < s such that $S'' \in Y_S$ and $S'(\xi) \neq 0$ for $\xi \neq 0$ (similar to the argument in the proof of Theorem 3). When S' = 0, we have

$$S'' = -\frac{\alpha}{c} \mathcal{F}' \mathcal{N}_z - \frac{\alpha}{c} \mathcal{F} \mathcal{N}_z' + \frac{\beta}{c} (\mathcal{N}' - \mathcal{N}_z') \mathcal{S}$$

$$= \begin{cases} -\frac{\alpha \beta}{c^2} \mathcal{F} \mathcal{N}_z^2 - \frac{\alpha}{c} \mathcal{F} \mathcal{N}_z' + \frac{\beta}{c} \mathcal{S}(-\sigma_2 \mathcal{N} - \mathcal{N}_z') & \xi > 0 \\ -\frac{\alpha \beta}{c^2} \mathcal{F} \mathcal{N}_z^2 - \frac{\alpha}{c} \mathcal{F} \mathcal{N}_z' + \frac{\beta}{c} \mathcal{S}(\sigma_1 \mathcal{N} - \mathcal{N}_z') & \xi < 0. \end{cases}$$

$$(62)$$

The form of S'' in this case makes the analysis of the sign of S'' rather complicated, but we show the resulting wave through a numerical example in Figure 6. We note that the width of the traveling band is on a spacial scale of millimeters, which agrees with the experimental findings [10,11]. To generate the waves, first, for each c, we numerically solve \mathcal{N} , \mathcal{N}_z , \mathcal{J}_z and \mathcal{F} by iteration using the mapping W defined in the proof of Theorem 4 (since the mapping is a contraction, the iteration method converges). We then increase c from 0 to s in small increments to find c^* such that $\lim_{\epsilon \to \infty} \mathcal{S} = \mathcal{S}_+ = 0$.

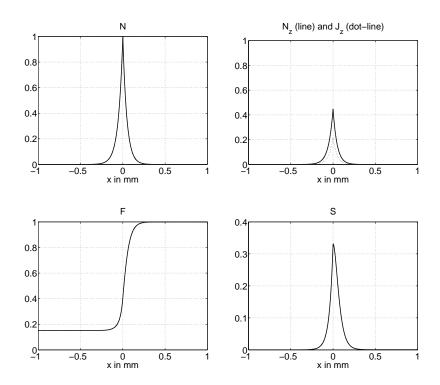


Fig. 6 Travelling waves with speed c = 1.71 mm/hour of case II (i.e., including starvation). Parameters used $t_m = 30$ min, $\gamma = 0$, others are the same as in Figure 5. The wave is constructed using the iterative method described in the text. Numerical simulations show that the wave speed is uniquely determined by F_+ and F_+ .

5 Discussion

In this paper we have formulated a mathematical model for bacterial chemotaxis that takes into account a variety of internal processes, such as details of signal transduction and the metabolic response of cells to low nutrient levels. The model is based on a one-dimensional analogy to the experimental swarm rings observed by Budrene and Berg [10,11]. Other forms of travelling bacterial bands, such as those observed by Adler [2–4], could be modeled similarly, although differences in the form and nature of the extracellular signals would need to be taken into account. We demonstrated that the model is well-posed by proving global existence under

the special case of zero cell growth. Numerical simulations of a further reduced model implied that, under certain limiting scenarios, travelling wave behaviour could occur. The existence of these travelling waves was demonstrated under two specific cases: with and without a cell starvation effect. Numerical algorithms are provided to compute the traveling wave solutions. The stability of the traveling wave solutions is left for future investigation.

As described in the introduction, classical chemotaxis models of the type studied in [24] typically requires singularities in the chemotactic sensitivity to generate travelling waves under scenarios of zero cellular growth: such an assumption provides the cells left in the wake of a travelling band unbounded velocities, allowing them to keep pace with the spreading band. In the hyperbolic model developed here, travelling waves have been mathematically demonstrated even for bounded velocities and turning rates. We should note that we neglected cell growth and require the assumption in which the turning rate function of the cells allows them to respond to infinitesimally shallow chemotactic gradients, in order to keep the band undamped over time. This property is intrinsic to hyperbolic models of chemotaxis with no cell growth, and is independent of the extracellular signal dynamics. From a biological perspective, it is worth noting that the numerical simulations performed here for less restrictive turning rates and biologically relevant parameter values display relatively slow decay of the bacterial bands on experimentally relevant timescales.

To address the fundamental question of travelling waves driven by chemotaxis, the analysis here has excluded (explicit) inclusion of bacteria proliferation. Obviously, in the application to experimental observations, growth is a significant factor both during the propagation of the swarm front as well as any patterning processes occurring in the wake of the front [11]. This is especially more important for the two-dimensional swarm ring formation than the one-dimensional analogy here. It can be shown numerically that the addition of indirect nutrient-dependent growth rate $k(\mathbf{z})$ into the hyperbolic model probably can lead to travelling waves under less stringent requirements for the turning rate functions (unpublished results). A detailed analytical study into this important case, including a more direct (and quantitative) comparison between model predictions and experimental observations, is left for future investigations. The study of existence of traveling waves and lateral instability for the two dimensional traveling rings is also left for future investigation. Recently, it has been shown that aggregates of bacteria may show "volcano-effect", where bacteria regularly overshoot a sharp peak of chemoattractant [31]. This phenomena was not observed in the analysis of the simplified model (18)-(21) since we assumed the temporal signal sensing as effective as spatial signal sensing. Whether traveling wave solutions with observable "volcano effect" exist for the full model (8)-(11) is left for future investigations.

Acknowledgments: CX is supported by the Mathematical Biosciences Institute under the US NSF Award 0635561. KJP would like to acknowledge support from the Mathematical Biosciences Institute and BB-SRC grant BB/D019621/1 for the Center for Systems Biology at Edinburgh. HJH is supported by Priority Research Centers Program through the National Research Foundation of Korea (NRF) funded by the Ministry of Education, Science and Technology (Grant 2009-0094068). The research leading to these results has received funding from the European Research Council under the European Community's Seventh Framework Programme (FP7/2007-2013)/ ERC grant agreement No. 239870. This publication is based on work supported by Award No. KUK-C1-013-04, made by King Abdullah University of Science and Technology (KAUST). RE would also like to thank Somerville College, University of Oxford, for Fulford Junior Research Fellowship.

A Appendix: Proofs of Theorems 1 and 2

To prove Theorems 1, we need estimates on growth in time of S, F in L^{∞} norm, which essentially control time evolution of L^p norm of p^+ and p^- by applying Lemma 3.1 from [23], i.e. the Gronwall inequality which ensures boundedness in time in L^p norm of solutions to our kinetic model. Let

$$n(x,t) = \int_{\mathbb{Y}} \int_{\mathbb{Z}} p^{+}(x, \mathbf{y}, \mathbf{z}) + p^{-}(x, \mathbf{y}, \mathbf{z}) \, d\mathbf{y} d\mathbf{z},$$

where $\mathbb{Y} = \mathbb{R}^q$, $\mathbb{Z} = \mathbb{R}^2$ in the notation of Theorem 1 and $\mathbb{Y} = \emptyset$, $\mathbb{Z} = \mathbb{R}$ for Theorem 2, respectively. Note that this definition for n(x,t) is the same as the one defined in Section 4. First, we prove the following auxiliary lemma.

Lemma 3 If $n \in L^{\infty}([0,\infty):L^1(\mathbb{R}))$, then the solution (S,F) in (10)-(11) satisfies

$$||F(t)||_{L^{\infty}(\mathbb{R})} \le C ||F_0||_{L^{\infty}(\mathbb{R})}, \tag{63}$$

$$||S(t)||_{L^{\infty}(\mathbb{R})} \le C\left(||F_0||_{L^{\infty}(\mathbb{R})} ||n_0||_{L^{1}(\mathbb{R})} + ||S_0||_{L^{\infty}(\mathbb{R})}\right),\tag{64}$$

where C depends on $\alpha, \beta, \gamma, D_F$ and D_S and where $n_0 = \int_{\mathbb{Y}} \int_{\mathbb{Z}} p_0^+ + p_0^- d\mathbf{y} d\mathbf{z}$.

Proof. Since the proof is similarly given as in the first part of the proof of Lemma 4, we omit it. Now we give a brief sketch of the proof of Theorem 1

Proof (of Theorem 1)

Integrating (8) and (9) with k(z) = 0 over $\mathbb{R} \times \mathbb{Y} \times \mathbb{Z}$, and noticing that p^{\pm} vanishes for large \mathbf{y} and \mathbf{z} by – (7) and Lemma 3, we obtain that $p^+(\cdot,\cdot,\cdot,t) \in L^1(\mathbb{R} \times \mathbb{R}^q \times \mathbb{R}^2)$. Given any $1 < r < \infty$, by multiplying $r(p^+)^{r-1}$ to (8), one obtains,

$$\frac{\partial}{\partial t} [(p^+)^r] + s \frac{\partial}{\partial x} [(p^+)^r] + r(p^+)^{r-1} \sum_{i=1}^q \frac{\partial}{\partial y_i} [f_i p^+] + r(p^+)^{r-1} \sum_{i=1}^2 \frac{\partial}{\partial z_i} [g_i p^+]$$
$$= \lambda(\mathbf{y}) [-r(p^+)^r + r(p^+)^{r-1} p^-].$$

Integrating the above equation over $\mathbb{R} \times \mathbb{Y} \times \mathbb{Z}$, one obtains,

$$\frac{\mathrm{d}}{\mathrm{d}t} \|p^{+}\|_{L^{r}(\mathbb{R}\times\mathbb{Y}\times\mathbb{Z})}^{r} + \int r(p^{+})^{r-1} \sum_{i=1}^{q} \frac{\partial}{\partial y_{i}} [f_{i}p^{+}] \,\mathrm{d}x \,\mathrm{d}\mathbf{y} \,\mathrm{d}\mathbf{z} + \int r(p^{+})^{r-1} \sum_{i=1}^{2} \frac{\partial}{\partial z_{i}} [g_{i}p^{+}] \,\mathrm{d}x \,\mathrm{d}\mathbf{y} \,\mathrm{d}\mathbf{z}
= -r \int \lambda(\mathbf{y})(p^{+})^{r} \,\mathrm{d}x \,\mathrm{d}\mathbf{y} \,\mathrm{d}\mathbf{z} + r \int \lambda(\mathbf{y})(p^{+})^{r-1} p^{-} \,\mathrm{d}x \,\mathrm{d}\mathbf{y} \,\mathrm{d}\mathbf{z}.$$
(65)

Since

$$\frac{\partial}{\partial y_i} \left[f_i(p^+)^r \right] = \frac{\partial f_i}{\partial y_i} (p^+)^r + r(p^+)^{r-1} f_i \frac{\partial p^+}{\partial y_i}
= \frac{\partial f_i}{\partial y_i} (p^+)^r + r(p^+)^{r-1} \frac{\partial}{\partial y_i} \left[f_i p^+ \right] - r \frac{\partial f_i}{\partial y_i} (p^+)^r
= (1 - r) \frac{\partial f_i}{\partial y_i} (p^+)^r + r(p^+)^{r-1} \frac{\partial}{\partial y_i} \left[f_i p^+ \right],$$

one obtains

$$r(p^+)^{r-1}\frac{\partial}{\partial u_i}\left[f_ip^+\right] = \frac{\partial}{\partial u_i}\left[f_i(p^+)^r\right] + (r-1)\frac{\partial f_i}{\partial u_i}(p^+)^r,$$

summing over i, it becomes

$$r(p^+)^{r-1} \sum_{i=1}^q \frac{\partial}{\partial y_i} \left[f_i p^+ \right] = \nabla_{\mathbf{y}} \cdot (\mathbf{f}(p^+)^r) + (r-1)(\nabla_{\mathbf{y}} \cdot \mathbf{f})(p^+)^r.$$

Integrating over $\mathbb{R} \times \mathbb{Y} \times \mathbb{Z}$, and noticing the boundary terms all vanish, one obtains,

$$\int r(p^+)^{r-1} \sum_{i=1}^q \frac{\partial}{\partial y_i} [f_i p^+] \, \mathrm{d}x \mathrm{d}\mathbf{y} \mathrm{d}\mathbf{z} = (r-1) \int (\nabla_{\mathbf{y}} \cdot \mathbf{f}) (p^+)^r \, \mathrm{d}x \mathrm{d}\mathbf{y} \mathrm{d}\mathbf{z}. \tag{66}$$

Similarly,

$$\int r(p^{+})^{r-1} \sum_{i=1}^{2} \frac{\partial}{\partial z_{i}} \left[g_{i} p^{+} \right] dx d\mathbf{y} d\mathbf{z} = (r-1) \int (\nabla_{\mathbf{z}} \cdot \mathbf{g}) (p^{+})^{r} dx d\mathbf{y} d\mathbf{z}.$$
 (67)

By Young's Inequality, one has

$$(p^+)^{r-1}p^- \le \frac{r-1}{r}(p^+)^r + \frac{1}{r}(p^-)^r,$$

therefore

$$r \int \lambda(\mathbf{y})(p^+)^{r-1}p^- \, \mathrm{d}x \, \mathrm{d}\mathbf{y} \, \mathrm{d}\mathbf{z} \le (r-1) \int \lambda(\mathbf{y})(p^+)^r \, \mathrm{d}x \, \mathrm{d}\mathbf{y} \, \mathrm{d}\mathbf{z} + \int \lambda(\mathbf{y})(p^-)^r \, \mathrm{d}x \, \mathrm{d}\mathbf{y} \, \mathrm{d}\mathbf{z},$$

and

RHS of (65)
$$\leq \int \lambda(\mathbf{y}) \left[-(p^+)^r + (p^-)^r \right] dx d\mathbf{y} d\mathbf{z}.$$
 (68)

Considering (66) - (68), from (65) we obtain

$$\frac{\mathrm{d}}{\mathrm{d}t} \|p^{+}\|_{L^{r}(\mathbb{R}\times\mathbb{Y}\times\mathbb{Z})}^{r} \leq -(r-1) \int \left[\nabla_{\mathbf{y}}\cdot\mathbf{f}(\mathbf{y},S) + \nabla_{\mathbf{z}}\cdot\mathbf{g}(\mathbf{z},F)\right] (p^{+})^{r} \,\mathrm{d}x \,\mathrm{d}\mathbf{y} \,\mathrm{d}\mathbf{z}
+ \int \lambda(\mathbf{y}) \left[-(p^{+})^{r} + (p^{-})^{r}\right] \,\mathrm{d}x \,\mathrm{d}\mathbf{y} \,\mathrm{d}\mathbf{z}.$$
(69)

Similarly, by following the same procedure for (9), one obtains,

$$\frac{\mathrm{d}}{\mathrm{d}t} \|p^{-}\|_{L^{r}(\mathbb{R}\times\mathbb{Y}\times\mathbb{Z})}^{r} \leq -(r-1) \int \left[\nabla_{\mathbf{y}}\cdot\mathbf{f}(\mathbf{y},S) + \nabla_{\mathbf{z}}\cdot\mathbf{g}(\mathbf{z},F)\right] (p^{-})^{r} \,\mathrm{d}x \,\mathrm{d}\mathbf{y} \,\mathrm{d}\mathbf{z}
+ \int \lambda(\mathbf{y}) \left[(p^{+})^{r} - (p^{-})^{r} \right] \,\mathrm{d}x \,\mathrm{d}\mathbf{y} \,\mathrm{d}\mathbf{z}.$$
(70)

Adding (69) and (70), and using assumptions (15) and Lemma 3, one obtains

$$\frac{\mathrm{d}}{\mathrm{d}t} \left(\|p^{+}\|_{L^{r}(\mathbb{R}\times\mathbb{Y}\times\mathbb{Z})}^{r} + \|p^{-}\|_{L^{r}(\mathbb{R}\times\mathbb{Y}\times\mathbb{Z})}^{r} \right) \\
\leq -(r-1) \int \left[\nabla_{\mathbf{y}} \cdot \mathbf{f}(\mathbf{y}, S) + \nabla_{\mathbf{z}} \cdot \mathbf{g}(\mathbf{z}, F) \right] \left[(p^{+})^{r} + (p^{-})^{r} \right] \, \mathrm{d}x \, \mathrm{d}\mathbf{y} \, \mathrm{d}\mathbf{z} \\
\leq (r-1) \left(\Pi_{1}(||S(\cdot, t)||_{L^{\infty}}) + \Pi_{2}(||F(\cdot, t)||_{L^{\infty}}) \right) \left(\|p^{+}\|_{L^{r}(\mathbb{R}\times\mathbb{Y}\times\mathbb{Z})}^{r} + \|p^{-}\|_{L^{r}(\mathbb{R}\times\mathbb{Y}\times\mathbb{Z})}^{r} \right) \\
\leq C(r-1) \left(\|p^{+}\|_{L^{r}(\mathbb{R}\times\mathbb{Y}\times\mathbb{Z})}^{r} + \|p^{-}\|_{L^{r}(\mathbb{R}\times\mathbb{Y}\times\mathbb{Z})}^{r} \right)$$

where C is independent of r and depends on $||S_0||_{L^{\infty}}$, $||F(\cdot,t)||_{L^{\infty}}$, $||n_0||_{L^1(\mathbb{R})}$. Applying the Gronwall's inequality to the above inequality, one obtains,

$$||p^{\pm}(t)||_{L^r(\mathbb{R}\times\mathbb{Y}\times\mathbb{Z})}^r \le H_0(r)e^{C(r-1)t},\tag{71}$$

with

$$H_0(r) = ||p^+(0)||_{L^r(\mathbb{R}\times\mathbb{Y}\times\mathbb{Z})}^r + ||p^-(0)||_{L^r(\mathbb{R}\times\mathbb{Y}\times\mathbb{Z})}^r.$$

Since $H_0(r)^{1/r}$ is bounded in $r \in (1, \infty)$, we obtain from (71) that

$$||p^{\pm}(t)||_{L^r(\mathbb{R}\times\mathbb{Y}\times\mathbb{Z})} \le Ce^{Ct(r-1)/r} \le Ce^{Ct},\tag{72}$$

where C are constants that depend only on the initial data but not r. By taking the limit as $r \to \infty$, one obtains

$$p^{\pm}(\cdot,\cdot,\cdot,t) \in L^{\infty}(\mathbb{R} \times \mathbb{Y} \times \mathbb{Z}).$$

Once we have a priori estimates, we can apply standard methods such as a vanishing viscosity method as in [23] to obtain a global existence of solutions. Thus we complete a sketch of the proof of the theorem.

To prove Theorems 2, we need estimates of not only S, F but also their derivatives in L^{∞} norm. For the purpose, we give the following lemma.

Lemma 4 If $n \in L^{\infty}([0,\infty): L^1(\mathbb{R}) \cap L^2(\mathbb{R}))$, then the solution (S,F) in (10) satisfies

$$||F(t)||_{L^{r}(\mathbb{R})} \le C_1 ||F_0||_{L^{r}(\mathbb{R})}, \qquad 1 \le r \le \infty,$$
 (73)

$$||S(t)||_{L^{r}(\mathbb{R})} \le C_{1}(||F_{0}||_{L^{\infty}(\mathbb{R})} ||n_{0}||_{L^{1}(\mathbb{R})} t^{\frac{1}{r}} + ||S_{0}||_{L^{r}(\mathbb{R})}), \qquad 1 \le r \le \infty,$$

$$(74)$$

$$\left\| \frac{\partial F}{\partial x}(t) \right\|_{L^{\infty}(\mathbb{R})} \le C_2 \left[1 + \|n(0)\|_{L^{1}(\mathbb{R})} \left\{ 1 + \ln\left(\|n(t)\|_{L^{2}(\mathbb{R})} + 1\right) \right\} \right], \tag{75}$$

$$\left\| \frac{\partial S}{\partial x}(t) \right\|_{L^{\infty}(\mathbb{R})} \le C_2 \left[1 + \left\| n(0) \right\|_{L^{1}(\mathbb{R})} \left\{ 1 + \ln \left(\left\| n(t) \right\|_{L^{2}(\mathbb{R})} + 1 \right) \right\} \right], \tag{76}$$

where C_1 is independent of r and only depends on $\alpha, \beta, \gamma, D_F$, and D_S and C_2 depends on $||F_0||_{L^{\infty}(\mathbb{R})}$, $||F_0||_{L^{2}(\mathbb{R})}$, $||\frac{\partial F_0}{\partial x}||_{L^{\infty}(\mathbb{R})}$, $||S_0||_{L^{\infty}(\mathbb{R})}$, $||S_0||_{L^{\infty}(\mathbb{R})}$, $||S_0||_{L^{\infty}(\mathbb{R})}$, $||S_0||_{L^{\infty}(\mathbb{R})}$.

Proof. We give only estimates for F and $\frac{\partial F}{\partial x}$ and note that the estimates for S and $\frac{\partial S}{\partial x}$ can be similarly derived. For simplicity, we assume $D_F=1$ and $\beta=1$. First, we integrate (21) to get (73) for r=1. For $r\geq 2$, we multiply (21) by rF^{r-1} , integrate with respect to x, and use $F\geq 0$ to derive (73) for $2\leq r<\infty$. And by taking $r\to\infty$, we can obtain (21) for $r=\infty$.

Note that the heat kernel \mathcal{H} of the heat operator is given by

$$\mathcal{H}(x,t) = \frac{1}{\sqrt{t}} \exp\left(-\frac{x^2}{4t}\right)$$

and its Fourier transform is

$$\hat{\mathcal{H}}(\xi, t) = \exp\left(-4t\xi^2\right).$$

We apply Duhamel's principle to obtain

$$F(x,t) = \mathcal{H} * F_0 - \int_0^t \left(\mathcal{H} * \left[F \int_{\mathbb{Y}} \int_{\mathbb{Z}} h(z_2) [p^+(x,\mathbf{y},\mathbf{z}) + p^-(x,\mathbf{y},\mathbf{z})] \, d\mathbf{y} d\mathbf{z} \right] \right) (x,t-\tau) \, d\tau$$
$$= \mathcal{H} * F_0 - \int_0^t \left(\mathcal{H} * [FH] \right) (x,t-\tau) \, d\tau,$$

where we define

$$H = \int_{\mathbb{T}} \int_{\mathbb{Z}} h(z_2) [p^+(x, \mathbf{y}, \mathbf{z}) + p^-(x, \mathbf{y}, \mathbf{z})] \, d\mathbf{y} d\mathbf{z},$$

which is the same as H in Section 4. Note that

$$||H||_{L^r(\mathbb{R})} \le ||n||_{L^r(\mathbb{R})}$$
 for all $1 \le r \le \infty$,

We also have $\sup_{0 \le \tau \le t} \|n\|_{L^1(\mathbb{R})} = \|n(0)\|_{L^1(\mathbb{R})}$ since the total population size is preserved, namely

$$\int_{\mathbb{R}} n(x,t)dx = \int_{\mathbb{R}} n(0)(x)dx = \int_{\mathbb{R}} (n^{+}(0) + n^{-}(0))(x)dx \qquad \text{for all } t.$$

since, from the equations, we have

$$\frac{\mathrm{d}}{\mathrm{d}t} \int_{\mathbb{D}} n(x,t) \mathrm{d}x = 0.$$

Also it can be easily shown that

 $||FH||_{L^{\infty}(\mathbb{R})} \le ||FH||_{L^{1}(\mathbb{R})} \le ||F||_{L^{\infty}(\mathbb{R})} ||H||_{L^{1}(\mathbb{R})} \le C_{1} ||F_{0}||_{L^{\infty}(\mathbb{R})} ||n||_{L^{1}(\mathbb{R})} \le C_{1} ||F_{0}||_{L^{\infty}(\mathbb{R})} ||n_{0}||_{L^{1}(\mathbb{R})}, \tag{77}$

$$||\hat{F}H||_{L^{2}(\mathbb{R})} = ||\hat{F} * \hat{H}||_{L^{2}(\mathbb{R})} \le ||\hat{F}||_{L^{2}(\mathbb{R})}||\hat{H}||_{L^{2}(\mathbb{R})} = ||F||_{L^{2}(\mathbb{R})}||H||_{L^{2}(\mathbb{R})} \le C_{1}||F_{0}||_{L^{2}(\mathbb{R})}||n||_{L^{2}(\mathbb{R})}$$
(78)

Now we estimate $\left\| \frac{\partial F}{\partial x} \right\|_{L^{\infty}(\mathbb{R})}$ as follows:

$$\begin{split} \left\| \frac{\partial F}{\partial x} \right\|_{L^{\infty}(\mathbb{R})} &\leq C \left\| \frac{\partial F_0}{\partial x} \right\|_{L^{\infty}(\mathbb{R})} + \left\| \xi \left(F - \mathcal{H} * F_0 \right) \hat{} \right\|_{L^{1}(\mathbb{R})} \\ &\leq C \left\| \frac{\partial F_0}{\partial x} \right\|_{L^{\infty}(\mathbb{R})} + \int_{-\infty}^{\infty} \int_{0}^{t} \left| \xi \right| \left| \hat{\mathcal{H}} \hat{F} \hat{H} \right| (\xi, t - \tau) \, \mathrm{d}\tau \mathrm{d}\xi \\ &= C \left\| \frac{\partial F_0}{\partial x} \right\|_{L^{\infty}(\mathbb{R})} + \int_{0}^{t} \int_{-\infty}^{\infty} \left| \xi \right| \exp\left(-4\tau \xi^2 \right) \left| \hat{F} \hat{H} \left(\xi, \tau \right) \right| \, \mathrm{d}\xi \mathrm{d}\tau. \end{split}$$

The integration above is performed by splitting the time interval into a short time interval I_1 and a large time interval I_2 :

$$\int_{0}^{t} \int_{-\infty}^{\infty} |\xi| \exp\left(-4\tau \xi^{2}\right) \left| \hat{FH}(\xi, \tau) \right| d\xi d\tau = I_{1} + I_{2},$$

where

$$I_{1} = \int_{0}^{\kappa} \int_{-\infty}^{\infty} |\xi| \exp\left(-4\tau\xi^{2}\right) \left| \hat{FH}(\xi, \tau) \right| d\xi d\tau$$
$$I_{2} = \int_{0}^{t} \int_{-\infty}^{\infty} |\xi| \exp\left(-4\tau\xi^{2}\right) \left| \hat{FH}(\xi, \tau) \right| d\xi d\tau$$

and where $\kappa > 0$ will be chosen later.

Estimation of integral I_1 :

For $0 < \tau < \kappa$, we use Hölder's inequality with r = r' = 2 to obtain:

$$\int_{-\infty}^{\infty} |\xi| \exp\left(-4\tau\xi^{2}\right) \left| \hat{F}H\left(\xi,\tau\right) \right| d\xi \leq \left(\int_{-\infty}^{\infty} \xi^{2} \exp\left(-8\tau\xi^{2}\right) d\xi\right)^{1/2} \left\| \hat{F}H \right\|_{L^{2}(\mathbb{R})}$$

$$\leq \left(2 \int_{0}^{\infty} \xi^{2} \exp\left(-8\tau\xi^{2}\right) d\xi\right)^{1/2} \left\| F_{0} \right\|_{L^{2}(\mathbb{R})} \left\| n \right\|_{L^{2}(\mathbb{R})},$$

where we used the Plancherel's equality in L^2 and (78). Integrating by parts we have

$$\int_0^\infty \xi^2 \exp(-8\tau \xi^2) \, d\xi = \frac{1}{16\tau} \int_0^\infty \exp(-8\tau \xi^2) \, d\xi = \frac{\sqrt{\pi}}{64\sqrt{2}} \tau^{-3/2}.$$

Hence, we obtain

$$I_1 \leq \frac{\pi^{1/4}}{4\sqrt[4]{2^3}} \left\| F_0 \right\|_{L^2(\mathbb{R})} \sup_{0 \leq \tau \leq t} \left\| n(\tau) \right\|_{L^2(\mathbb{R})} \int_0^\kappa \tau^{-3/4} \mathrm{d}\tau \leq \frac{\pi^{1/4}}{\sqrt[4]{2^3}} \kappa^{1/4} \left\| F_0 \right\|_{L^2(\mathbb{R})} \sup_{0 \leq \tau \leq t} \left\| n \right\|_{L^2(\mathbb{R})}.$$

Estimation of integral I_2 :

For $\kappa \leq \tau \leq t$, we use Hölder's inequality with $r = 1, r' = \infty$:

$$\int_{-\infty}^{\infty} \left|\xi\right| \exp\left(-8\tau\xi^2\right) \left|\hat{FH}\left(\xi,\tau\right)\right| \mathrm{d}\xi \leq \left\|\hat{FH}\right\|_{L^{\infty}(\mathbb{R})} \int_{-\infty}^{\infty} \left|\xi\right| \exp\left(-8\tau\xi^2\right) \mathrm{d}\xi = \frac{1}{4\tau} \left\|F_0\right\|_{L^{\infty}(\mathbb{R})} \left\|n_0\right\|_{L^{1}(\mathbb{R})},$$

where we used (77). So, we have

$$I_{2} \leq \frac{1}{4} \|F_{0}\|_{L^{\infty}(\mathbb{R})} \|n_{0}\|_{L^{1}(\mathbb{R})} \int_{\mathbb{R}}^{t} \frac{1}{\tau} d\tau \leq \frac{1}{4} \|F_{0}\|_{L^{\infty}(\mathbb{R})} \|n_{0}\|_{L^{1}(\mathbb{R})} |\ln t - \ln \kappa|.$$

Therefore, we obtain

$$\left\| \frac{\partial F}{\partial x} \right\|_{L^{\infty}(\mathbb{R})} \leq C \left\| \frac{\partial F_0}{\partial x} \right\|_{L^{\infty}(\mathbb{R})} + C \left(\kappa^{1/4} \left\| F_0 \right\|_{L^2(\mathbb{R})} \sup_{0 \leq \tau \leq t} \left\| n \right\|_{L^2(\mathbb{R})} + \left\| F_0 \right\|_{L^{\infty}(\mathbb{R})} \left\| n_0 \right\|_{L^1(\mathbb{R})} \left| \ln t - \ln \kappa \right| \right).$$

We now choose $\kappa > 0$ so as to optimize the upper bound for the inequality above:

$$\kappa = \min \left\{ \left(\sup_{0 \le \tau \le t} \|n\|_{L^2(\mathbb{R})} \right)^{-4}, t \right\}.$$

Thus we deduce the claim in the lemma:

$$\left\| \frac{\partial F}{\partial x} \right\|_{L^{\infty}(\mathbb{R})} \leq C \left\| \frac{\partial F_0}{\partial x} \right\|_{L^{\infty}(\mathbb{R})} + C \left[1 + (\ln t)_+ + \|F_0\|_{L^2(\mathbb{R})} \|F_0\|_{L^{\infty}(\mathbb{R})} \|n_0\|_{L^1(\mathbb{R})} \left| \ln \left(\sup_{0 \leq \tau \leq t} \|n\|_{L^2(\mathbb{R})} \right) \right| \right]$$

$$\leq C \left(1 + (\ln t)_+ + \|n_0\|_{L^1(\mathbb{R})} \sup_{0 \leq \tau \leq t} \left| \ln(\|n(\tau)\|_{L^2(\mathbb{R})}) \right| \right). \quad \square$$

Now we give a brief sketch of the proof of Theorem 2.

Proof (of Theorem 2) Multiplying p^+ and p^- to (18) and (19), applying Hölder inequality, and using the assumption (22) and Lemma 4, we obtain

$$\frac{\mathrm{d}}{\mathrm{d}t} \left(\left\| p^{+} \right\|_{L^{2}(\mathbb{R} \times \mathbb{R})}^{2} + \left\| p^{-} \right\|_{L^{2}(\mathbb{R} \times \mathbb{R})}^{2} \right) \\
= - \int_{\mathbb{R} \times \mathbb{R}} \partial_{z} \left(\frac{F - z}{t_{m}} \right) \left[(p^{+})^{2} + (p^{-})^{2} \right] \mathrm{d}x \mathrm{d}z \\
- 2 \int_{\mathbb{R} \times \mathbb{R}} \left[\lambda \left(-\frac{\partial S}{\partial x} \right) (p^{+})^{2} + \lambda \left(\frac{\partial S}{\partial x} \right) (p^{-})^{2} \right] \mathrm{d}x \mathrm{d}z + 2 \int_{\mathbb{R} \times \mathbb{R}} \left[\lambda \left(\frac{\partial S}{\partial x} \right) + \lambda \left(-\frac{\partial S}{\partial x} \right) \right] p^{+} p^{-} \mathrm{d}x \mathrm{d}z \\
\leq C \left[1 + \left\| \lambda \left(\frac{\partial S}{\partial x} (\cdot, t) \right) \right\|_{L^{\infty}} \right] \left(\left\| p^{+} \right\|_{L^{2}(\mathbb{R} \times \mathbb{R})}^{2} + \left\| p^{-} \right\|_{L^{2}(\mathbb{R} \times \mathbb{R})}^{2} \right) \\
\leq C \left[1 + \left\| \frac{\partial S}{\partial x} (\cdot, t) \right\|_{L^{\infty}} \right] \left\| n(t) \right\|_{L^{2}(\mathbb{R})} \\
\leq C \left[1 + \left\| n_{0} \right\|_{L^{1}(\mathbb{R})} \left\{ 1 + \ln \left(\left\| n(t) \right\|_{L^{2}(\mathbb{R})} + 1 \right) \right\} \right] \left\| n(t) \right\|_{L^{2}(\mathbb{R})}.$$

Then we use Lemma 3.1 from [23] to deduce Theorem for r=2. Once we get the claim for L^2 , we can obtain the boundedness for $\frac{\partial S}{\partial x}$ from (76) and then multiplying the equations by $r(p^+)^{r-1}$, $r(p^-)^{r-1}$, we can deduce the claim for general $1 \le r \le \infty$. Thus we complete a sketch of the proof of the theorem.

B Appendix: Proof of Theorem 3

Assume $D_S = D_F = 0$, $\gamma > 0$ and assume h, λ are given by (12), (26), respectively. Without loss of generality, we assume $n_0 = N_0 \lambda_0 / s = 1$ for the presentation of the proof. For the general case, we can rescale \mathcal{N} by n_0 in the equations (48) and (49), and replace α , β by αn_0 , βn_0 respectively.

We treat c as a parameter, and denote

$$t_1 = \frac{\beta}{c\sigma_1} = \frac{\beta(s+c)}{2\lambda_0 c}, \qquad t_2 = \frac{\beta}{c\sigma_2} = \frac{\beta(s-c)}{2\lambda_0 c}, \qquad \tau_1 = \frac{\gamma}{c\sigma_1}, \qquad \tau_2 = \frac{\gamma}{c\sigma_2}.$$

Solving (49) analytically using (47) and noticing that we assumed the normalization $n_0 = 1$, we obtain (55). Passing to the limits $\xi \to \pm \infty$, we have $\mathcal{F}_0 = F_+ e^{-t_2}$ and $F_- = F_+ e^{-t_1 - t_2} = F_+ e^{-\beta s \lambda_0^{-1} c^{-1}}$. Therefore the condition $F_- > z_c$ is equivalent to

$$F_{+}e^{-\beta/\lambda_{0}-2\tau_{2}\theta} = F_{+}e^{-\beta s\lambda_{0}^{-1}c^{-1}} > z_{c}.$$

$$(79)$$

Using (47), (55), we can solve S from (48)

$$\mathcal{S} = e^{\frac{\gamma}{c}\xi} \left(\mathcal{S}_0 - \frac{\alpha}{c} \int_0^{\xi} \mathcal{F} \mathcal{N} e^{-\frac{\gamma}{c}\xi} \mathrm{d}\xi
ight)$$

or (54). We next show that S given by (54) is bounded and positive if and only if

$$I(\theta, \tau_2) = 1, \tag{80}$$

which is equivalent to

$$\tau_2 e^{t_2} t_2^{-1-\tau_2} \int_0^{t_2} \eta^{\tau_2} e^{-\eta} d\eta = 1.$$
 (81)

For $\xi \leq 0$, by (54), $S \geq S_0 e^{\frac{\gamma}{c}\xi} > 0$, and

$$S = S_0 e^{\frac{\gamma}{c}\xi} \left[1 + \tau_1 e^{-t_1} t_1^{-1+\tau_1} \int_{t_1 e^{\sigma_1 \xi}}^{t_1} \eta^{-\tau_1} e^{\eta} d\eta \right]$$

$$\leq S_0 e^{\frac{\gamma}{c}\xi} \left[1 + \tau_1 e^{-t_1} t_1^{-1+\tau_1} (t_1 e^{\sigma_1 \xi})^{-\tau_1} t_1 e^{t_1} \right]$$

$$= S_0 e^{\frac{\gamma}{c}\xi} \left[1 + \tau_1 e^{-\frac{\gamma}{c}\xi} \right] \leq \text{const.}$$

Therefore S is bounded in $\xi \leq 0$. For $\xi \geq 0$, by (54) and (81),

$$S = S_{0}\tau_{2}e^{t_{2}}t_{2}^{-(1+\tau_{2})}e^{\frac{\gamma}{c}\xi}\int_{0}^{t_{2}e^{-\sigma_{2}\xi}}\eta^{\tau_{2}}e^{-\eta}d\eta$$

$$= S_{0}\tau_{2}e^{t_{2}}t_{2}^{-(1+\tau_{2})}e^{\frac{\gamma}{c}\xi}\overline{\gamma}(\tau_{2}+1;t_{2}e^{-\sigma_{2}\xi})$$

$$= \frac{S_{0}\tau_{2}}{1+\tau_{2}}e^{t_{2}(1-e^{-\sigma_{2}\xi})-\sigma_{2}\xi}F_{1}(1;\tau_{2}+2;t_{2}e^{-\sigma_{2}\xi})$$

$$= \frac{S_{0}\tau_{2}}{1+\tau_{2}}e^{t_{2}-\sigma_{2}\xi}F_{1}(1;\tau_{2}+2;-t_{2}e^{-\sigma_{2}\xi}).$$
(82)

Here $\bar{\gamma}(a;x)$ is the lower incomplete gamma function defined by (50), and $F_1(a;b;x)$ is the confluent hypergeometric function of the first kind (see [1], Chapter 13), given by

$$F_1(a;b;x) = \sum_{k=0}^{\infty} \frac{(a)_k x^k}{(b)_k k!},$$

where $(a)_k = a(a+1) \dots (a+k-2)(a+k-1)$, and $(a)_0 = 1$. Since

$$\overline{\gamma}(\tau_2 + 1; t_2 e^{-\sigma_2 \xi}) \le \frac{1}{1 + \tau_2} t_2^{1 + \tau_2} e^{-\sigma_2 (1 + \tau_2) \xi},$$

we have

$$S \le S_0 \tau_2 e^{t_2} t_2^{-(1+\tau_2)} e^{\frac{\gamma}{c}\xi} \frac{1}{1+\tau_2} t_2^{1+\tau_2} e^{-\sigma_2(1+\tau_2)\xi} = \frac{S_0 \tau_2}{1+\tau_2} e^{t_2},$$

with equality holding only when $\xi = 0$. Since $\lim_{\xi \to +\infty} F_1(1; \tau_2 + 2; t_2 e^{-\sigma_2 \xi}) = F_1(1; \tau_2 + 2; 0) = 1$, we have $\lim_{\xi \to +\infty} S = 0$. Therefore S is bounded in $\xi > 0$. Assume (81) is violated, direct calculation shows that S is unbounded.

It is easy to see that

$$I(\theta,0)=0.$$

As $z \to \infty$, by Stirling's formula, we have

$$I(\theta,z) \sim \frac{e^{\theta z}z!}{\theta^{1+z}z^z} \sim \frac{e^{\theta z}\sqrt{2\pi z}(z/e)^z}{\theta^{1+z}z^z} = \frac{\sqrt{2\pi z}}{\theta} \exp[(\theta - 1 - \ln \theta)z].$$

Since $\theta - 1 - \ln \theta \ge 0$, we obtain that $\lim_{z\to\infty} I(\theta, z) = \infty$. Therefore there exist solutions to (80). We next show that under (80), then \mathcal{S} given by (54) satisfies $\mathcal{S} \in Y_S$ if and only if

$$t_2 \ge 1 \Leftrightarrow \tau_2 \ge \frac{1}{\theta}.\tag{83}$$

Differentiating (48) once we obtain,

$$\mathcal{S}'' = \begin{cases} -\frac{\alpha \sigma_1}{c} \mathcal{F} \mathcal{N}(t_1 \mathcal{N} + 1) + \frac{\gamma}{c} \mathcal{S}', & \xi < 0 \\ -\frac{\alpha \sigma_2}{c} \mathcal{F} \mathcal{N}(t_2 \mathcal{N} - 1) + \frac{\gamma}{c} \mathcal{S}', & \xi > 0. \end{cases}$$

At local extrema, we have S' = 0 and

$$S'' = \begin{cases} -\frac{\alpha \sigma_1}{c} \mathcal{F} \mathcal{N}(t_1 \mathcal{N} + 1), & \xi < 0 \\ -\frac{\alpha \sigma_2}{c} \mathcal{F} \mathcal{N}(t_2 \mathcal{N} - 1), & \xi > 0. \end{cases}$$
(84)

For $S \in Y_S$, $\xi = 0$ should be a global maximum. Since S'(0) = 0, it requires $S''(0-) \le 0$ and $S''(0+) \le 0$. From (84), $S''(0-) = -\alpha\sigma_1c^{-1}\mathcal{F}_0(t_1+1) < 0$, and $S''(0+) = -\alpha\sigma_2c^{-1}\mathcal{F}_0(t_2-1) \le 0$ if and only if (83). Assume (83), we prove that $S'(\xi) \ne 0$ given $\xi \ne 0$, i.e., S has no other finite extrema. Therefore since S' is continuous, S' > 0 for $\xi < 0$ and S' < 0 for $\xi > 0$. Assume S has a local minimum or saddle point $\xi_0 < 0$, then $S''(\xi_0) \ge 0$, but from (84) $S''(\xi_0) < 0$ which leads to contradiction. Assume $\xi_0 < 0$ is a local maximum, since $S''(\xi_0) < 0$, S''(0-) < 0, we can find $\xi_0 < \xi_1 < \xi_2 < 0$, such that $S'(\xi_1) < 0 < S'(\xi_2)$, therefore there exists $\xi_3 \in (\xi_1, \xi_2)$ such that $S'(\xi_3) = 0$ and $S''(\xi_3) \ge 0$, again a contradiction. A similar argument leads to S' < 0 in $\xi \in (0, \xi_*)$ with $\xi_* = \log(t_2)\sigma_2^{-1}$, $N(\xi_*) = \frac{1}{t_2}$. For $\xi > \xi_*$ since S'' > 0, no local maximum or saddle point is possible. Assume $\xi_1 > \xi_*$ is a local minimum, then S' > 0 for all $\xi > \xi_1$ and $S(\xi_1) < 0 = \lim_{x \to +\infty} S$, a contradiction. For $\xi = \xi_*$, $S' \ne 0$ by using (48, 82, B).

We now prove (ii) of the theorem. If there exists non-starved traveling wave solutions with min $\mathcal{F} = F_- > z_c$ and $\mathcal{S} \in Y_S$, then by the above arguments \mathcal{N} , \mathcal{S} , \mathcal{F} are given by (47), (54) and (55) and satisfy (79), (80), and (83). On the other hand, if there exists τ_2 that satisfies (79), (80), and (83), then the functions such that \mathcal{N} , \mathcal{S} , \mathcal{F} given by (47), (54) give a traveling wave solution of the system (28)-(33) with c given by (53).

A sufficient condition for the existence of τ_2 that satisfies both (80) and (83) is

$$I\left(\theta, \frac{1}{\theta}\right) = \frac{e}{\theta} \int_0^1 \eta^{\frac{1}{\theta}} e^{-\eta} d\eta < 1.$$

We show numerically in Figure (7)

$$I\left(\theta, \frac{1}{\theta}\right) < 1$$
, for $\theta >$ a small positive number,

This means that when secretion of attractant is not too slow compared to γ , the system (28)-(33) has a traveling wave solution.

C Appendix: Proof of Theorem 4

Without loss of generality, we assume $n_0 = 1$. For the general case, we can rescale $\mathcal{N}, \mathcal{N}_z, \mathcal{J}_z$ by n_0 , and replace α, β by $\alpha n_0, \beta n_0$.

By Picard's Theorem the solution of (45), (46), (43), (44) and (58) with initial conditions at $\xi = 0$ exists locally at every point in the phase space. In addition solutions can be extended to $\xi \in \mathbb{R}$ and \mathcal{F} is monotonically increasing. We show below that there exists $\mathcal{N}_z(0)$, $\mathcal{J}_z(0)$ and $\mathcal{F}(0)$ such that \mathcal{N}_z , \mathcal{J}_z and \mathcal{F} are bounded and satisfy the boundary conditions (40).

Denote the normed space

$$Y = \{f; f, f' \in C(\mathbb{R}) \cap L^{\infty}(\mathbb{R})\} \quad \text{with} \quad ||f||_{Y} = \sup_{x \in \mathbb{R}} |f(x)| + \sup_{x \in \mathbb{R}} |f'(x)|.$$

One can easily show that Y is a Banach space by proving its completeness using standard real analysis techniques. Denote its closed subset

$$Y_F = \{ f \in Y; f \text{ non-decreasing} \}.$$

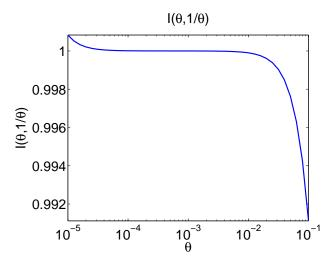


Fig. 7 Numerical approximation of $I(\theta, \frac{1}{\theta})$. Trapezoidal rule with $h = 10^{-6}$ is used to evaluate the integral.

For $\mathcal{F} \in Y_F$, we solve the equations (44) and (46) for m and give conditions on $m_0 = m(0)$ such that $m(\xi) \to 0$ as $\xi \to \pm \infty$. We first consider the interval $\xi > 0$. The eigenvalues and corresponding eigenvectors of A are

$$\mu_1 = \frac{2\lambda_0 + t_m^{-1}}{s - c} > 0, \qquad u_1 = \begin{pmatrix} 2\lambda_0 + t_m^{-1} \\ 2\lambda_0 c + s t_m^{-1} \end{pmatrix},$$

$$\mu_2 = -\frac{1}{t_m(s + c)} < 0, \qquad u_2 = \begin{pmatrix} 1 \\ -s \end{pmatrix}.$$

The vector a can be decomposed into a linear combination of the eigenvectors

$$a = c_1 u_1 + c_2 u_2, \quad \text{with} \quad \begin{cases} c_1 = \frac{s+c}{2(s-c)(\lambda_0 t_m(s+c)+s)} > 0, \\ c_2 = -\frac{2\lambda_0 (s+c) + (s-c)t_m^{-1}}{2(s+c)(\lambda_0 t_m(s+c)+s)} < 0. \end{cases}$$

Assuming $m_0 = q_{10}u_1 + q_{20}u_2$, then the solution of m satisfies

$$m = q_1(\xi)u_1 + q_2(\xi)u_2 \quad \text{for } \xi \ge 0,$$
 (85)

with

$$q_1(\xi) = e^{-\mu_1 \xi} \left[q_{10} + c_1 \int_0^{\xi} (\mathcal{F} \mathcal{N})(\zeta) e^{\mu_1 \zeta} d\zeta \right], \quad q_2(\xi) = e^{-\mu_2 \xi} \left[q_{20} + c_2 \int_0^{\xi} (\mathcal{F} \mathcal{N})(\zeta) e^{\mu_2 \zeta} d\zeta \right].$$
 (86)

From the above formulae we obtain that, $q_1 \to 0$ as $\xi \to \infty$ for any q_{10} . For $q_2 \to 0$, by considering the form of \mathcal{N} , it is necessary that

$$q_{20} = -c_2 \int_0^\infty (\mathcal{F}\mathcal{N})(\zeta) e^{\mu_2 \zeta} d\zeta.$$
 (87)

With this condition we have

$$q_2(\xi) = -c_2 e^{-\mu_2 \xi} \int_{\xi}^{+\infty} (\mathcal{F} \mathcal{N})(\zeta) e^{\mu_2 \zeta} d\zeta.$$
 (88)

Similarly, for $\xi < 0$, the eigenvalues and corresponding eigenvectors of B are

$$\gamma_{1} = \frac{2\lambda_{0} + t_{m}^{-1}}{s + c} > 0, \qquad w_{1} = \begin{pmatrix} 2\lambda_{0} + t_{m}^{-1} \\ 2\lambda_{0}c - st_{m}^{-1} \end{pmatrix},$$
$$\gamma_{2} = -\frac{1}{t_{m}(s - c)} < 0, \qquad w_{2} = \begin{pmatrix} 1 \\ s \end{pmatrix}.$$

The vector a can be decomposed as

$$a = d_1 w_1 + d_2 w_2, \quad \text{with} \quad \begin{cases} d_1 = -\frac{s - c}{2(s + c)(\lambda_0 t_m(s - c) + s)} < 0, \\ d_2 = \frac{2\lambda_0 (s - c) + (s + c)t_m^{-1}}{2(s - c)(\lambda_0 t_m(s - c) + s)} > 0. \end{cases}$$

Assume $m_0 = r_{10}w_1 + r_{20}w_2$, then the solution of m satisfies

$$m = r_1(\xi)w_1 + r_2(\xi)w_2 \quad \text{for } \xi \le 0,$$
 (89)

with

$$r_{1}(\xi) = e^{\gamma_{1}\xi} \left[r_{10} - d_{1} \int_{\xi}^{0} (\mathcal{F}\mathcal{N})(\zeta) e^{-\gamma_{1}\zeta} d\zeta \right], \quad r_{2}(\xi) = e^{\gamma_{2}\xi} \left[r_{20} - d_{2} \int_{\xi}^{0} (\mathcal{F}\mathcal{N})(\zeta) e^{-\gamma_{2}\zeta} d\zeta \right]. \tag{90}$$

Notice that $r_1 \to 0$ as $\xi \to -\infty$ given $\mathcal{F} \in Y_F$. However for $r_2 \to 0$, it is required that

$$r_{20} = d_2 \int_{-\infty}^{0} (\mathcal{F}\mathcal{N})(\zeta) e^{-\gamma_2 \zeta} d\zeta, \qquad (91)$$

which is well-defined for bounded \mathcal{F} . Under this condition we have

$$r_2(\xi) = d_2 e^{\gamma_2 \xi} \int_{-\infty}^{\xi} (\mathcal{F} \mathcal{N})(\zeta) e^{-\gamma_2 \zeta} d\zeta.$$
 (92)

For $m(\xi) \to 0$ as $\xi \to \pm \infty$, the value m_0 should satisfy

$$m_{0} = \begin{pmatrix} r_{20}(1 + \lambda_{0}t_{m}\frac{s-c}{s}) + q_{20}(1 + \lambda_{0}t_{m}\frac{s+c}{s}) \\ \frac{r_{20}(2\lambda_{0}c + st_{m}^{-1})(\lambda_{0}(s-c)t_{m}s^{-1} + 1) + q_{20}(2\lambda_{0}c - st_{m}^{-1})(\lambda_{0}(s+c)t_{m}s^{-1} + 1)}{2\lambda_{0} + t_{m}^{-1}} \end{pmatrix},$$
(93)

with the decomposition coefficients q_{20} and r_{20} given by (87) and (91), and q_{10} and r_{10} can be calculated as

$$q_{10} = \frac{r_{20}[\lambda_0 t_m(s-c)/s+1] + q_{20}\lambda_0 t_m(s+c)/s}{2\lambda_0 + t_m^{-1}}, \quad r_{10} = \frac{r_{20}\lambda_0 t_m(s-c)/s + q_{20}[\lambda_0 t_m(s+c)/s+1]}{2\lambda_0 + t_m^{-1}}.(94)$$

Combining the above analysis, we obtain the following lemma:

Lemma 5 Given $\mathcal{F} \in Y_F$, the solution of (44), (46) has the form (85), (89) with (86), (88), (90), (92). For $m(\xi) \to 0$ as $\xi \to \pm \infty$, the value m_0 should satisfy (93) with (87), (91) and (94).

Notice that the case when m is not bounded is biologically irrelevant to the model, therefore we do not consider here. Set

$$Y_m = \{(n,j); n,j \in C(\mathbb{R}) \cap L^{\infty}(\mathbb{R})\} \quad \text{with} \quad \|(n,j)\|_{Y_m} = \sup_{x \in \mathbb{R}} |n| + \sup_{x \in \mathbb{R}} |j|.$$

Now define the mapping $W_1: Y_F \to Y_m$ that maps $\mathcal{F} \in Y_F$ to the solution of (44), (46) as a function of \mathcal{F} with (93). We also define the mapping $W_2: Y_m \to Y_F$ by

$$W_2(m) = F_0 \exp\left[\int_0^{\xi} \frac{\beta}{c} \mathcal{N}_z d\zeta\right], \tag{95}$$

therefore the equation (58) for \mathcal{F} is equivalent to

$$\mathcal{F} = W_2(m). \tag{96}$$

Define the mapping $W = W_2W_1$, then we can prove that W maps Y_F to Y_F . Indeed, for $\mathcal{F} \leq \overline{F}$, we can get estimates of the $q_i(\xi)$, $r_i(\xi)$. From these estimations we obtain $\mathcal{N}_z \leq \overline{F}\mathcal{N}$, and therefore using (47) and (95) we conclude that $W: Y_F \to Y_F$. Using the formulae referred in Lemma 5 and (96), by direct calculation we can show that the mapping W is a contraction. Since the computations are straightforward, we omit the details. By the contraction mapping theorem, there exists a fixed point of this mapping, which proves the first half of Theorem 4.

The following lemma proves the second half of the theorem (under the assumption $n_0 = N_0 \lambda_0 / s = 1$).

Lemma 6 For

$$F_0 \exp \left[\frac{\beta(s-c)}{2\lambda_0 c} \right] = F_0 e^{t_2} \le 1,$$

we have $F_+ = \lim_{\xi \to +\infty} \mathcal{F}(\xi) \le 1$.

Proof. Assume [0, M] is the largest interval for $\mathcal{F} \leq 1$. Then in this interval, we have $\mathcal{N}_z \leq \mathcal{N}$. By comparison theorem, $\mathcal{F}(M) \leq F_0 e^{t_2(1-e^{-\sigma_2 M})} < 1$. Therefore the solution satisfies $\mathcal{F} \leq 1$ in $[M, M + \epsilon]$. Contradiction. Therefore $\mathcal{F} \leq F_+ \leq 1$.

References

- 1. M. Abramowitz and I.A. Stegun, Handbook of mathematical functions with formulas, graphs, and mathematical tables, United States Government Printing Office, 9th edition, 1964.
- 2. J. Adler, Chemotaxis in bacteria, Science 153 (1966), 708-716.
- J. Adler, Effect of amino acids and oxygen on chemotaxis in Escherichia coli, Journal of Bacteriology 92 (1966), 121–129.
- 4. J. Adler, Chemotaxis in bacteria, Annual Reviews Biochemistry 44 (1975), 341–356.
- 5. N. Barkai and S. Leibler, Robustness in simple biochemical networks, Nature 387 (1997), 913-917.
- 6. H. Berestycki, G. Nadin, B. Perthame and L. Ryzhik, The non-local Fisher-KPP equation: travelling waves and steady states, Nonlinearity 22 (2009), no. 12, 2813–2844.
- 7. N. Bournaveas, A. Buguin, V. Calvez, B. Perthame, J. Saragosti and P. Silberzan, *Mathematical description of bacterial traveling pulses*, under revision (2010).
- N. Bournaveas and V. Calvez, Global existence for the kinetic chemotaxis model without pointwise memory effects, and including internal variables, Kinetic and Related Models 1 (2008), no. 1, 29–48.
- 9. M. Brenner, L. Levitov, and E. Budrene, *Physical mechanisms for chemotactic pattern formation by bacteria*, Biophysical J. **74** (1998), no. 4, 1677–1693.
- E. O. Budrene and H. C. Berg, Complex patterns formed by motile cells of Escherichia coli, Nature 349 (1991), no. 6310, 630-633.
- 11. E. O. Budrene and H. C. Berg, Dynamics of formation of symmetrical patterns by chemotactic bacteria, Nature 376 (1995), no. 6535, 49–53.
- 12. F. Dahlquist, P. Lovely, and D. Koshland, Quantitative analysis of bacterial migration in chemotaxis, Nature New Biology 236 (1972), 120–123.
- 13. R. Erban, From individual to collective behaviour in biological systems, Ph.D. thesis, University of Minnesota, 2005.
- 14. R. Erban and H. Hwang, Global existence results for the complex hyperbolic models of bacterial chemotaxis, Discrete and Continuous Dynamical Systems Series B 6 (2006), no. 6, 1239–1260.
- 15. R. Erban and H. Othmer, From individual to collective behaviour in bacterial chemotaxis, SIAM Journal on Applied Mathematics 65 (2004), no. 2, 361–391.
- R. Erban and H. Othmer, From signal transduction to spatial pattern formation in E. coli: A paradigm for multi-scale modeling in biology, Multiscale Modeling and Simulation 3 (2005), no. 2, 362–394.
- 17. R. Erban and H. G. Othmer, Taxis equations for amoeboid cells, J. Math. Biol. 54 (2007), 847–885.
- 18. A. Gerisch and K.J. Painter, *Mathematical modelling of cell adhesion and its applications to developmental biology and cancer invasion.*, Cell and Tissue Mechanics. Eds. A. Chauviere and L. Preziosi. Chapter 12, 319-350.
- D. Horstmann, From 1970 until present: the Keller-Segel model in chemotaxis and its consequences I, Jahresbericht der DMV 105 (2003), no. 3, 103–165.
- 20. D. Horstmann and A. Stevens, A constructive approach to traveling waves in chemotaxis, Journal of Nonlinear Science 14 (2004), 1–25(25).

- 21. H. Hwang, K. Kang, and A. Stevens, *Drift-diffusion limits of kinetic models for chemotaxis: a generalization*, Discrete and Continuous Dynamical Systems B **5** (2005), no. 2, 319–334.
- H. Hwang, K. Kang, and A. Stevens, Global solutions of nonlinear transport equations for chemosensitive movements, SIAM Journal on Mathematical Analysis 36 (2005), no. 4, 1177–1199.
- 23. H. Hwang, K. Kang, and A. Stevens, Global existence of classical solutions for a hyperbolic chemotaxis model and its parabolic limit, Indiana University Mathematics Journal 55 (2006), no. 1, 289–316.
- 24. E. F. Keller and L. A. Segel, Traveling bands of chemotactic bacteria: A theoretical analysis, J. Theor. Biol. 30 (1971), 235–248.
- 25. K. Landman, G. Petter, and D. Newgreen, Chemotactic cellular migration: smooth and discontinuous travelling wave solutions, SIAM Journal on Applied Mathematics 63 (2003), no. 5, 1666–1681.
- D. Lauffenburger, C. R. Kennedy, and R. Aris, Traveling bands of chemotactic bacteria in the context of population growth, Bulletin of Mathematical Biology 46 (1984), no. 1, 19-40.
- 27. T. Li and Z. Wang, Nonlinear stability of large amplitude viscous shock waves of a hyperbolic-parabolic system arising in chemotaxis, Mathematical Models and Methods in Applied Sciences, accepted.
- 28. R. Lui and Z. A. Wang, Traveling wave solutions from microscopic to macroscopic chemotaxis models, J. Math. Biol., in press.
- 29. J. Murray, Mathematical Biology, Springer Verlag, 2002.
- 30. K.J. Painter, Modelling cell migration strategies in the extracellular matrix., J. Math. Biol. 58 (2009), 511-543.
- 31. J. Simon and P. A. Milewski, *The volcano effect in bacterial chemotaxis*, Mathematical and computer Modeling, in press.
- 32. P. Spiro, J Parkinson, and H. Othmer, A model of excitation and adaptation in bacterial chemotaxis, Proceedings of the National Academy of Sciences USA 94 (1997), 7263–7268.
- 33. B. A. Schmitt, R. Weiner and H. Podhaisky, ROWMAP—a ROW-code with Krylov techniques for large stiff ODEs, Appl. Numer. Math. 25 (1997), 303–319.
- 34. R. Weis and D. Koshland, Reversible receptor methylation is essential for normal chemotaxis of Escherichia coli in gradients of aspartic acid, PNAS 85 (1988), 83–87.
- 35. C. Xue, Mathematical models of taxis-driven bacterial pattern formation, Ph.D. thesis, University of Minnesota, 2008.
- 36. C. Xue and H. G. Othmer, Multiscale models of taxis-driven patterning in bacterial populations, SIAM J. Appl. Math. 70 (2009), no. 1, 133–167.
- 37. C. Xue, H. G. Othmer, and R. Erban, From individual to collective behavior of unicellular organisms: Recent results and open problems, vol. 1167, AIP, 2009, pp. 3–14.